# **Ordering Information / Index**

## **Ordering Information**

<u>Toll Free Express Ordering:</u> Customers may place express orders by calling 800-678-1919 (from continental U.S.) from 8 a.m. - 5 p.m. eastern time, Monday through Friday.

Ordering Information: Our catalog has been designed to make ordering as easy as possible. It is not possible to list all of the items available through Blaine. If you need items, that do not appear in our catalog, please send a sample to our Research Department at 17319 Blaine Drive, Hagerstown, Md 21740-2394. To help expedite your orders, please use our part numbers, quantities required and include your account

number, if possible, on your purchase orders.

<u>Delivery Status:</u> Any delivery dates set forth by Blaine WIndow are estimates only and are not intended as a guarantee of date of delivery. Our pledge is for quick and efficient processing of your order. However, due to the nature of our business, stock shortages may occur from time to time. Items will remain on back-order until shipped. Blaine Window Hardware will not be liable for any delay in delivery or failure to deliver any or all of the goods in case such delay results from causes beyond our control. Order status may be obtained by calling our office at 800-678-1919.

<u>Damages / Shortages:</u> All material, in transit, is the property of the buyer and buyer assumes all responsibility for filing claims and damages <u>Please inspect all freight for visible damage prior to accepting.</u>

<u>Do not accept cartons which show damage or are open. Claims for concealed damage must be made by the buyer, with the carrier, within ten (10) working days.</u>

Original shipping carton must be retained.

Shortages must be reported to us at 800-678-1919 within ten (10) working days.

Returns: All returns / exchanges must be made within 30 days from receipt of material. Authorization numbers are available by calling us at 800-678-1919. All authorization numbers must appear on the outside of the carton and merchandise must be shipped prepaid to our warehouse. Shipping charges will not be credited on returns unless authorized in writing by Customer Service. Any unauthorized returns will be refused. A restocking fee of 25% will be charged for returns when the customer ordered incorrectly. We strongly urge you to send a sample to eliminate doubt when placing orders. Special order or custom made parts are not returnable unless defective.

#### **Terms & Conditions**

<u>Credit Policy:</u> Terms are net 30 days for open account customers. All other orders must be pre-paid or shipped C.O.D. unless otherwise specified. Partial payment in advance may be required with an order. We accept all major credit cards.

C.O.D.: Orders may be shipped on a Cash on Delivery (C.O.D.) basis. Our Accounting Department may require cash, cashiers check, certified check or money order for payment. The current U.P.S. C.O.D. charge is \$9.00 per carton. The refusal of a C.O.D. shipment, for any reason other than apparent damage may cause your account to be coded cash in advance only.

<u>Special Orders</u>: Non stock parts (special orders) may require a minimum order quantity.

J9-2

**Stock Parts:** For orders less than \$25.00, there will be a \$5.00 processing fee.

<u>Freight:</u> All shipments will be made by the carrier of our choice, usually U.P.S. or Post Office., unless specified otherwise. We also offer UPS Next Day and Second Day service when requested. The customer is responsible for all shipping charges unless otherwise specified. Common carrier service is also available. A \$8.50 minimum shipping and handling charge is applied to each order. Actual shipping charges will be added when minimum is exceeded.

<u>State Sales Tax:</u> Customers exempt from state sales tax must provide a certificate of exemption with initial order.

<u>Samples:</u> Can be sent to our Research Department or e-mail photos to: <u>blainehdw@aol.com</u>

	INDEX		
Accessories	6	Global Steel Hardware	41 - 42
Accurate Parts	37	Grab Bars	9
Alcove Clips & End Plugs	33	Hadrian Hardware	42
All American Parts	37	Headrail Brackets	34
American Sanitary Parts	37	Hooks & Latches	45
AMPCO	37 - 38	Knickerbocker Hardware	42
Bobrick Parts	38	Metpar Hardware	42 - 43
Cams, Pintles & Hinge Pins	46	Mills Hardware	43
Color Charts	22 - 24	New Items	47
Columbia Parts	38	Pilaster Post Anchoring Packs	31
Compartments Construction	3 - 5	Pilaster Shoes & Anchoring Devices	30
Plastic Laminate, Solid Plastic, Steel Powder Coat		Pre-packaged Hardware	14 - 15
Comres Manufacturing	39	Alcove, Angle, Headrail & Urinal Brackets	
Comtec Hardware	39	Panel & Pilaster Packs	
Concealed Latches & Knobs	29	Quick Fix & latch Repair Kits	45
Door Hardware	10 - 11	Santana Hardware	44
Inswing & Outswing		Sanymetal Hardware	44
Top & Bottom Hinges		Shanahan Hardware	44
Door Inserts	32	Screw Packs & Fasteners	35
Door Pull Fix ItKits	29	Strikes & Keepers	20 - 21
Door Stops	27	Surface Mounted Hinges	19
Door Packs, Surface Mounted	12 - 13	Toilet Partition Size Information	7
Entry & Urinal Screens Size Information	7	Toilet Partition Layouts	8
Fasteners	35 - 36	Wall Brackets	16 - 18
Fiat	39	Wrap Around Gravity Pivot Hinges	25 - 26
Flush Metal Hardware	40		
General Partition	40 - 41		



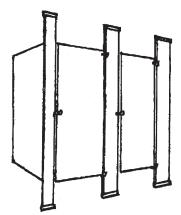
# **Solid Plastic Toilet Compartments**

# Construction Styles of Toilet Compartments



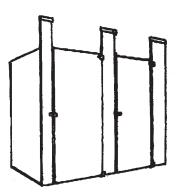
# HEADRAIL BRACED (Most Popular)

For easy, economical installations, the headrail braced is a great choice. This unit requires no special floor construction; therefore, it can be used in new or old buildings.



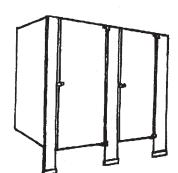
#### **FLOOR TO CEILING**

Floor to ceiling is recommended for all areas subject to heavy usage. For problem areas we recommend the use of full length aluminum brackets and hinges.



# **CEILING HUNG**

Ceiling hung partitions combine functional styling with an unobstructed floor area which simplifies cleaning and reduces the cost of maintenance.



#### **FLOOR SUPPORTED**

Floor supported partitions have the same functional lines as ceiling hung partitions without the top structure.

# COMPLET

Comtec's solid plastic compartments come closer to being totally maintenance free than any other toilet compartments on the market today.

**Comtec** is a seamless, one piece, solid homogenous polymer resin sheet produced under heat and high pressure.

The compartment panels, doors and pilasters are manufactured to handle the toughest requirements and meet construction needs. The texture gloss finish is an ideal material for applications from toilet compartment systems to dressing room compartments with an emphasis on the needs of the handicapped.

**Comtec** is exceptionally resistant to marking by pens, cosmetics, pencils, most markers and paints. . . easily cleaned using a non-abrasive Industrial-Strength detergent.

**Comtec** sheets and compartments are available to meet a wide range of applications including vanity tops, benches and other related products.

**Comtec** products and systems are designed to hold-up under the toughest of conditions and environments with little or NO maintenance. The products and materials are designed and engineered to withstand the most rigorous use and will maintain the "Same Quality Appearance" as the day they were installed.

#### **GRAFFITI RESISTANT**

Applications - Ideal for wet, corrosive areas that receive high use including schools, parks, gas stations, amusement areas, swimming pools and factories.

# ASTME 84 TESTED CLASS "A" MATERIAL AVAILABLE

#### **COST EFFECTIVE**

Comtec compartments are a cost effective solution for public restroom construction and replacement . . . saving maintenance dollars.

# **LOW MAINTENANCE**

Comtec compartments are designed to be a low maintenance system and provide an attractive design feature to building maintenance engineers. The protective finish of Comtec is self lubricating and resists ink, pencil, cosmetics and most other instruments. In most instances, stains and marks can be easily removed with a common industrial cleaner. The color of the compartment is homogeneously compounded throughout the material. (Paint will not adhere to the surface of Comtec). Excessive moisture, corrosion from steam cleaning or pressure hose methods of maintenance will not harm Comtec.

#### COMTEC / CAPITOL GUARANTEE

Comtec/Capitol guarantees its panels against breakage, corrosion and delamination for 15 years from the date of receipt by the customer

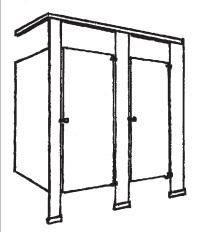
(Labor not included in Comtec Warranty)

Toll Free: 800-678-1919 Fax: 888-250-3960 e-mail: blainehdw@aol.com J9-3 17319 Blaine Drive, Hagerstown, Md 21740-2394 web address: www.blainewindow.com



# **Plastic Laminate Toilet Compartments**

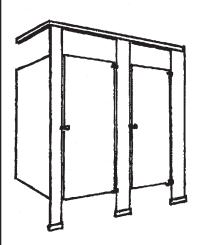
Plastic laminate products provide the best solution when durability and beauty are required. They provide architects and designers unlimited color and pattern selection, combined with graffiti resistance, ease of maintenance and durability.



Available in four construction styles - headrail braced, ceiling hung, floor to ceiling and floor supported. Color to be selected from manufacturer's stand charts for this product.

# Sunlight (quick ship series)

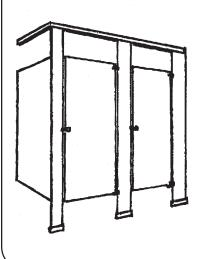
Quick ship series compartments are ideal for projects requiring immediate shipment. Customers doing renovations, tenant work and fast tract projects can rely on a complete inventory of items and the most dependable delivery in the industry. We offer 3 neutral colors to complement any restroom design. Panels and doors have a thickness of 7/8" and pilasters are 1-1/4" thick. Standard hardware is chrome plated institutional quality. Stainless steel hardware, chrome plated brass and continuous hardware are available as an extra cost option (selection of optional hardware may increase delivery times). Unlike may companies, the quick shipment of this series compartment is offered at no extra cost, and this product is also priced economically, making it a great value.



Available in four construction styles - headrail braced, ceiling hung, floor to ceiling and floor supported. Color to be selected from manufacturer's stand charts for this product.

# **Sunburst (special order series)**

Special order series compartments set the architectural standard by offering unlimited color flexibility combined with the finest quality product line. Special order series compartments are the ideal solution for all types of public facilities. Several hundred colors and patterns are available enabling architects and designers the ability to use durable plastic laminates without compromising color designs. Panels and doors are a full 1 inch thick and pilasters are 1-1/4" thick. Standard hardware is chrome plated institutional quality. Stainless steel hardware, chrome plated brass hardware, and continuous hardware are available at extra cost. Our lead times for this product line are the quickest in the industry. Over the years we have proven our ability to produce special orders quickly without unnecessary up charges. Better service, enhanced color selection and quick delivery do not translate to extended lead times and higher costs with this series.



J9-4

Available in four construction styles - headrail braced, ceiling hung, floor to ceiling and floor supported. Color to be selected from manufacturer's stand charts for this product.

# **Eclipse (phenolic core compartments)**

Phenolic material is a solid plastic material made of laminate color sheets thermally fused to a phenolic core. The color sheets are fused under heat and pressure to the core to form a solid sheet. Solid core products are ideal for areas that require extreme durability. Virtually unbreakable and waterproof, they can be used in wet areas or areas that require hose down cleaning. Abusive areas can rely on the strength of the core to eliminate breakage. Unlike other solid plastic materials, color selection is unlimited. The same range of colors and patterns are available for phenolic that are available for any plastic laminate. With unlimited color selection, architects and designers can achieve the color coordination in their designs without sacrificing the desirable properties of a solid plastic. Doors and pilasters are 3/4" thick and panels are 1/2" thick. Standard hardware is stainless steel. Continuous stainless and continuous aluminum brackets and hinges are available as an extra cost option.

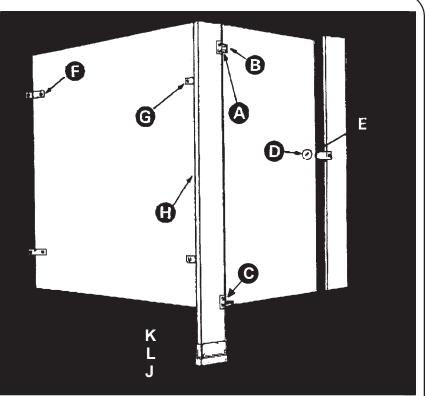
Toll Free: 800-678-1919 Fax: 888-250-3960 e-mail: blainehdw@aol.com 17319 Blaine Drive, Hagerstown, Md 21740-2394 web address: www.blainewindow.com

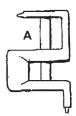


# Steel Powder Coated Toilet Compartments

#### **FEATURES**

- 1. All partitions have welded construction on perimeters and corners.
- 2. For protection against rust, all steel is galvanized and bonderized with .00015 zinc coating.
- 3. All hardware is heavy Zamac castings, chrome plated. Brass available at extra charge as specified.
- 4. All parts are pre drilled for ease of installation.





A. Upper door bracket and stainless steel pin. This is a heavy Zamac casting made an integral part of the door as it is inbedded with in preformed abscesses. The stainless steel pin goes through door and brack for three-point bearings. Operates in a zytel self-lubricating bushing.

E. Doorstrike and keeper. Heavy Zamac No. 3 chrome plated castings with a wrap around flange for maximum durability that is through bolted with one way theft proof screws.



B. Top hinge bracket

C. Bottom hinge bracket These are heavy Zamac No. 3 castings, chrome plated with a 5/8" flange which wraps around the pilaster for maximum strength. Hinge brackets are throughbolted with one way, theft-proof screws. The bottom hinge works on opposing zytel cams which are self lubricating to insure trouble free operation and quiet action.

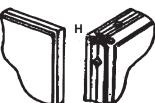




**D.** Concealed latch and emergency cover plate. Latch F. Wall bracket. and G. Pilaster brackets are heavy Zamac No. 3 chrome plated castings or anodized aluminum



has a fully concealed case made of Zamac No. 3 castings with stainless steel bolt and mortised face plates fully tamper and theft proof. Cover plate is a Zamac No. 3 chrome plated casting which snaps in place. This has a slot for emergency entrance



H. Welded construction. We weld the doors and pilasters 18" on center around the entire perimeter for maximum strength and durability. We weld and grind all corners. No

J. Carrying member for Type aamco Floor supported is a 1/2" x 1" solid bar for maximum strength and durability. This saves installation time and assures a plumb and long lasting installation.



K. Jack-leveling device for Type aamco Headrail Braced is used as standard. Heavy-duty bolt provides loadbearing and a permanent base for panels and pilaster with the use of levelling screws. This saves installation time and assures a plumb and long lasting installation.



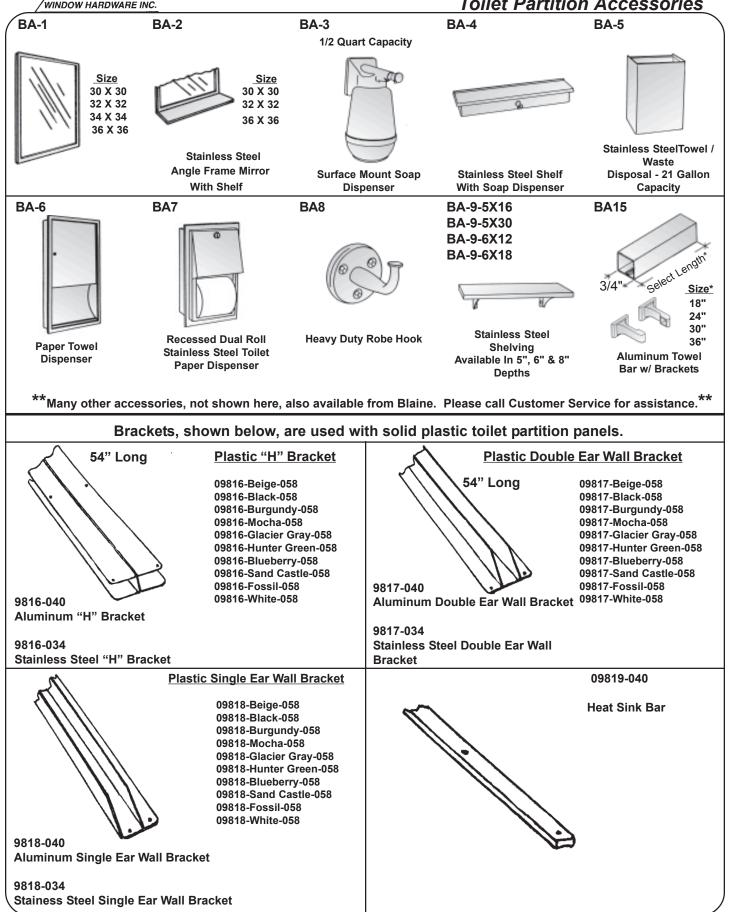
L. Pilaster Shoe. Shoe is made of 302 stainless steel and is of one piece construction. Shoe assembly has snap down action on a concealed hold down clip. This eliminates unsightly screws and saves on installation time. Shoe is vandal-proof and cannot be removed.

corner clips are used. feature as standard. Toll Free: 800-678-1919 Fax: 888-250-3960 e-mail: blainehdw@aol.com



**J9-6** 

# Toilet Partition Accessories



Toll Free: 800-678-1919 Fax: 888-250-3960 e-mail: blainehdw@aol.com 17319 Blaine Drive, Hagerstown, Md 21740-2394 web address: www.blainewindow.com





# **Blaine Lavatory Partitions**

# DOORS Stock Number TPDR9100 TPDR9101 TPDR9102 TPDR9103 TPDR9104 TPDR9105 TPDR9106 TPDR9107 PANELS TRBU 0108

21-5/8"w x 58"h Door 23-5/8"w x 58"h Door 25-5/8"w x 58"h Door 27-5/8"w x 58"h Door 29-5/8"w x 58"h Door 31-5/8"w x 58"h Door 33-5/8"w x 58"h Door 35-5/8"w x 58"h Door

> TPPL9118 TPPL9119

**TPPL9120** 

**TPPL9121** 

**TPPL9122** 

**TPPL9173** 

**TPPL9174** 



15-1/2"w x 58"h Panel 17-1/2"w x 58"h Panel 21-1/2"w x 58"h Panel 23-1/2"w x 58"h Panel 25-1/2"w x 58"h Panel 27-1/2"w x 58"h Panel 29-1/2"w x 58"h Panel 31-1/2"w x 58"h Panel 33-1/2"w x 58"h Panel 35-1/2"w x 58"h Panel 37-1/2"w x 58"h Panel 39-1/2"w x 58"h Panel 45-1/2"w x 58"h Panel 51-1/2"w x 58"h Panel 54-1/2"w x 58"h Panel 57-1/2"w x 58"h Panel 69-1/2"w x 58"h Panel

PILASTERS —
TPPR9124
TPPR9125
TPPR9126
TPPR9127
TPPR9128
TPPR9129
TPPR9130

**TPPR9131** 



3"w x 82"h Pilaster 4"w x 82"h Pilaster 5"w x 82"h Pilaster 6"w x 82"h Pilaster 7"w x 82"h Pilaster 8"w x 82"h Pilaster 10"w x 82"h Pilaster

# ALUMINUM HEADRAILS

TPAH9134 TPAH9135 TPAH9136 TPAH9137 TPAH9138 TPAH9139 TPAH9140 TPAH9142



37" L Aluminum Headrail 56" L Aluminum Headrail 66" L Aluminum Headrail 70" L Aluminum Headrail 72" L Aluminum Headrail 74" L Aluminum Headrail 82" L Aluminum Headrail

# **SCREENS & POSTS**

TPSP9123

**TPUS9132** 

6" x 70"h Screen Pilaster-use a 35-1/2"-45-1/2"w panel for pilaster supported urinal screen (sold separately) 18"w x 42"h bracket supported screen 24"w x 42"h bracket supported screen

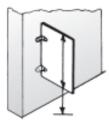
Aluminum Post - 1-3/4" x 1-3/4" x 70"h

TPUS9133 TPAP9142-040

Doors, panels, pilasters and urinal screens - specify steel by adding 050 to the end of the stock number or plastic laminate by adding 058. Alum. headrail - pecify 040 for use on steel pilasters or PL-040 for use on plastic laminate pilasters.

# **Entry And Urinal Screens**

Complete with mounting hardware



Bracket Supported Finishes: Baked enamel on steel and high pressure plastic laminate.

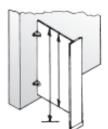
Sizes: 18"w x 42"h 24"w x 42"h



Post Supported Finishes: Baked enamel on steel and high pressure plastic laminate.

Panel Sizes: 15-1/2"x 17-1/2"x 21-1/2", 23-1/2", 25-1/2", 27-1/2", 29-1/2", 31-1/2" and 33-1/2" wide x 58"high

Aluminum Post: 1-3/4" x 1-3/4" x 70"high



Pilaster Supported Finishes: Baked enamel on steel and high pressure plastic laminate.

Panel Sizes: 35-1/2", 37-1/2", 39-1/2" and 45-1/2" wide x 58" high

J9-7

Pilaster Size: 6"w x 70" high

For more infomation regarding our Toilet Partitions, including color selection and material used, please contact our Customer Service Department at 800-678-1919.

Toll Free: 800-678-1919 Fax: 888-250-3960 e-mail: blainehdw@aol.com

5 Day Quick Ship Headrail Braced Partitions Available in Stainless Steel or Baked Enamel on Steel in Almond, Light Gray and Tan.

# **Blaine Standard Toilet Partition Layouts**

Determine the following when ordering Baked Enamel on Steel, Stainless Steel, High Pressure Laminate, Solid Phenolic Laminate & Solid Plastic Polymer Partitions:

1. Determine Layout Type (see Below):

Free Standing

In Corner

**Between Walls** 

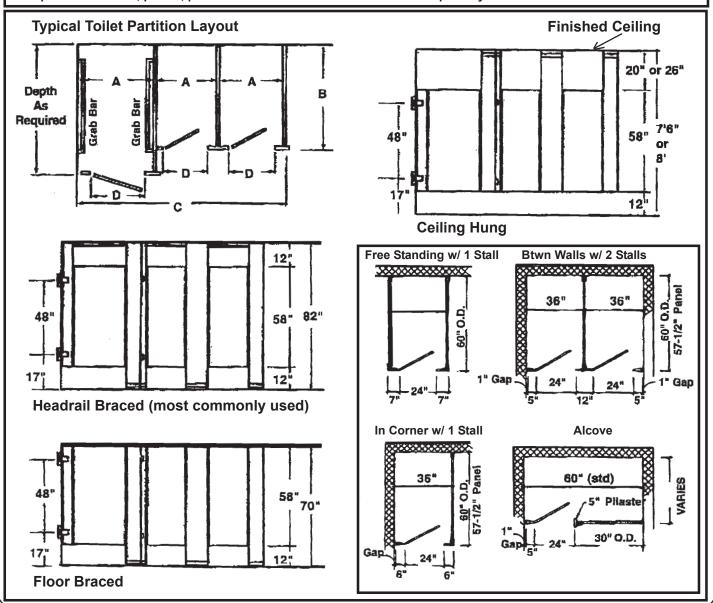
**Alcove** 

**Entry & Urinal Screens** 

- 2. Partition Type and Style:
  - A. Solid Plastic, Metal or Laminate
  - B. Type of Brace Required (headrail, floor, ceiling hung)

- 3. Complete Layout of Toilet Partition Stall(s)
  - A. Width of stall
  - B. Depth of stall
  - C. Total width available
  - D. Width of doors, if known.
- 4. Indicate whether a handicapped accessible unit (ADA) is required.
- 5. Indicate color required.

Metal partitions are solid in a standard 58" door height. Solid plastic partitions are sold in a standard 55" door height. Replacement doors, panels, pilasters and hardware are also available separately.



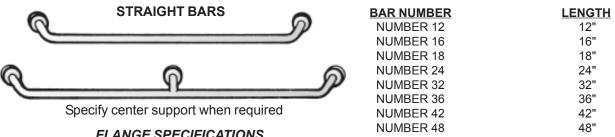
J9-8 Toll Free: 800-678-1919 Fax: 888-250-3960 e-mail: blainehdw@aol.com 17319 Blaine Drive, Hagerstown, Md 21740-2394 web address: www.blainewindow.com

**J9-9** 



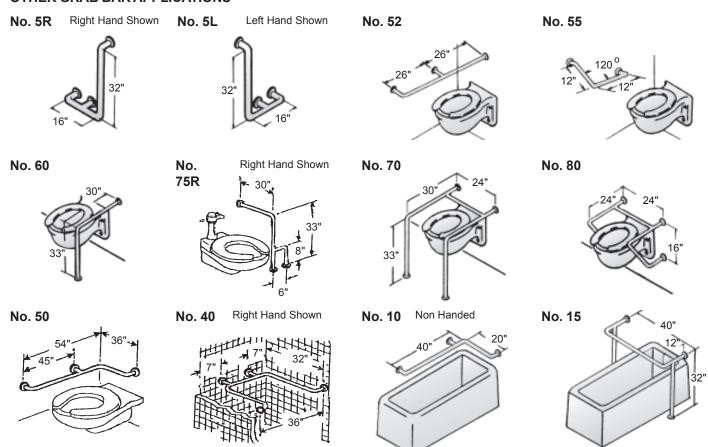
# GRAB BAR APPLICATIONS

This is strictly a representation of the grab bars available through Blaine. Contact our Customer Service Department for detailed literature and assistance.



FLANGE SPEC	CIFICATIONS		
	ROUND	CONCEALED	SNAP-ON
TUBE DIAMETER	Bolt Hole Circle 2-1/4"	Three 1/4-20	Cover rotates to expose mounting holes ror easier installation
1"	#73	#69	#89
1-1/4"	#74	#71	#90
1-1/2"	#75	#72	#91

# OTHER GRAB BAR APPLICATIONS



Toll Free: 800-678-1919 Fax: 888-250-3960 e-mail: blainehdw@aol.com 17319 Blaine Drive, Hagerstown, Md 21740-2394 web address: www.blainewindow.com



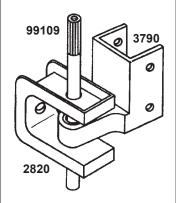


#### ALSO AVAILABLE IN **CONTENTS** PART# Chrome One Pc One Pc Chrome Bottom Strike/ Тор Polished Cast Post Bottom Hinge Door Top Plated Latch Plated Keeper Strike S.S. Size Size Hinge Hinge Keeper Insert Insert Pin Brass Zamac Brass 1/2" 1/2" 1/2" 1" 7/8" 1-1/8" 7/8" 1-1/4" 1-1/4" 7/8" 7/8" 1-1/4" 7/8' 1-1/4" 1" 1" 1" 1" 1" 1-1/8" 1" 1-1/4" 1" 1-1/4" 1" 1-1/4" 1-1/4" 1" 1-1/4" 1" 1-1/4 1" 1-1/4" 1" 1-1/4" 1" 1-1/4" 1" 1-1/4' 1" 1-1/4"

# **INSWING**

All packs are supplied with series #4000 door hooks and mounting hardware.

# TOP HINGE ASSEMBLY



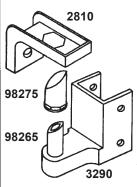






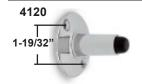
# BOTTOM HINGE ASSEMBLY

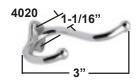
		PART#					CONT	ENTS					ALSO	AVAILA	BLE IN	
Door Size	Post Size	Chrome Plated Zamac	Latch	Top Hinge	Bottom Hinge	Strike/ Keeper	One Pc Strike	Top Insert	Bottom Insert	Hinge Pin	Door Pull	Door Stop	Chrome Plated Brass	Polished Brass	Cast S.S.	
1/2"	1/2"	29000	5020	3720	3220		5170	2380	2390	99585	6200					l
1/2"	1"	28000	5020	3760	3260		5170	1540	1530	99585	6200					J
7/8"	1-1/8"	28500	5020	36904	31904	5710		1540	1530	99109	6200					]
7/8"	1-1/4"	27800	5020	3790	3290	5210		1540	1530	99109	6200		27801	27802	27803	
7/8"	1-1/4"	27810	5020	3790	3290	5970		1540	1530	99109	6200				27813	1
7/8"	1-1/4"	27820	5020	3790	3290	5210		1540	1530	99109	6200	4120		27822	27823	l
7/8"	1-1/4"	27900	5050	3790	3290	5210		1540	1530	99109	5400	4120	27901	27902	27903	l
7/8"	1-1/4"	28100	5020	3790	3290	5210		1520	1510	99109	6200					
1"	1"	21300	5020	3760	3260		5170	2820	2810	99109	6200				21303	l
1"	1"	21310	6080	3760	3260		5170	2820	2810	99109	6200					]
1"	1-1/8"	28600	5020	36904	31904	5710		2820	2810	99109	6200					]
1"	1-1/4"	21000	5020	3790	3290	5210		2820	2810	99109	6200		21001	21002	21003	1
1"	1-1/4"	21200	5080	3790	3290	5960		2820	2810	99109	6200		21201		21203	1
1"	1-1/4"	21400	5020	3790	3290	5970		2820	2810	99109	6200	4120				1
1"	1-1/4"	21500	5050	3790	3290	5210		2820	2810	99109	5400		21501	21502	21503	1
1"	1-1/4"	21600	5020	3790	3290	5210		2400	2490	99109	6200		21601		21603	l
1"	1-1/4"	21700	5050	3660	3160	5210		2820	2810	99109	5400		21701	21702	21703	I
1"	1-1/4"	21710	5080	3660	3160	5230		2820	2810	99109	5400				,	
1"	1"	78320	5020	3550	3550		5170	1680	1680	99109	6200					۱
1"	1-1/4"	72620	5080	3540	3540	5230	1 31,0	1680	1680	99109	6200		72621			1
1"	1-1/4"	72740	5020	3540	3540	5210	<del> </del>	1680	1680	99109	6200	-	72741	72742	_	۱
1"	1-1/4"	78020	5020	3540	3540	5210	_	1680	1680	99109	6200		78021	78022		1



#### **OUTSWING**

All packs are supplied with series #4020 door hooks and mounting hardware.











J9-10 Toll Free: 800-678-1919 Fax: 888-250-3960 e-mail: blainehdw@aol.com 17319 Blaine Drive, Hagerstown, Md 21740-2394 web address: www.blainewindow.com









**TOP HINGE ONLY** 

3290

2	,	PART#	C	ONTEN	TS	ALSO AVAILABLE IN
DOOR SIZE	POST SIZE	CHROME PLATED ZAMAC	TOP HINGE	TOP INSERT	HINGE PIN	CAST STAINLESS STEEL
7/8"	1-1/4"	63020	3790	1540	99109	63023
1"	1-1/4"	63040	3790	2820	99109	63043
1"	1-1/4"	63060	3790	2400	98544	
1"	1-1/4"	63080	4530	4540	98584	
1"	1-1/4"	63100	3510		98584	
1"	1-1/4"	63160	3540	1680	99109	
1"	1-1/4"	63200	3910		98614	
1"	1-1/4"	63220	3910		98614	
1"	1-1/4"	63720	3630	4800	98574	

BOTTOM HINGE ONLY

		PART#		C	ONTEN		ALSO AVAILABLE IN	
DOOR SIZE	POST SIZE	CHROME PLATED ZAMAC	BOTTOM HINGE	BOTTOM INSERT	PINTLE	CAM	NUT & Washer	CAST STAINLESS STEEL
7/8"	1-1/4"	63010	3290	1530	98265	98275	98305	63013
1"	1-1/4"	63030	3290	2810	98175	98245	98305	63033
1"	1-1/4"	63070	4040	4060	98175	98185	98305	
1"	1-1/4"	63090	3010		98175	98185	98305	
1"	1-1/4"	63160	3540	1680	89830	89820	98305	
1"	1-1/4"	63190	3410			97245	98305	
1"	1-1/4"	63210	3420		97275	97265		
1"	1-1/4"	63710	3130	4700	98175	98195	98305	

TOP & BOTTOM HINGES

_			PART#			C	ONTEN	also available				
	DOOR SIZE	POST SIZE	CHROME PLATED ZAMAC	TOP HINGE	TOP INSERT	BOTTOM HINGE	BOTTOM INSERT	PINTLE	CAM	HINGE PIN	CHROME PLATED BRASS	CAST STAINLESS STEEL
	7/8"	1-1/4"	63120	3790	1540	3290	1530	98265	98275	99109	63121	63123
	1"	1"	63150	3760	2820	3260	2810	98175	98245	99109		63153
	1"	1-1/4"	63130	3790	2820	3290	2810	98175	98245	99109	63131	63133
	1"	1-1/4"	63140	3510		3010		98175	98185	98584		63143

Toll Free: 800-678-1919 Fax: 888-250-3960 e-mail: blainehdw@aol.com J9-11 17319 Blaine Drive, Hagerstown, Md 21740-2394 web address: www.blainewindow.com



7011

7073

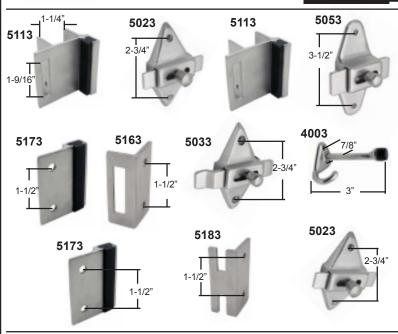
# **Surface Mounted Door Packs**

# Inswing


7113

All packs are supplied with series #4000 door hooks and mounting hardware

	CHR	OME PL	ated zai	MAC		C	ONTENT	S		also available in		
	Door Size	Post Size	Part#	Swing of Door	Latch	Hinge Set	Strike/ Keeper	One Pc Strike	One Pc Keeper	Chrome Plated Brass	Polished Brass	
	1/2"	1/2"	20510	LH-IN	5030	7021		5170	5160		20512	
	1/2"	1/2"	20520	RH-IN	5030	7011		5170	5160			
	1/2"	3/4"	20410	LH-IN	5020	7021		5170	5160			
	1/2"	3/4"	20420	RH-IN	5020	7011		5170	5160			
	3/4"	3/4"	20450	LH-IN	5030	7021		5170	5160	20451	20452	
2"	3/4"	3/4"	20460	RH-IN	5030	7011		5170	5160	20461	20462	
	3/4"	1"	20550	LH-IN	5020	7021		5170	5160	20551		
	3/4"	1"	20560	RH-IN	5020	7011		5170	5160	20561		
	3/4"	1"	70500	LH-IN	5050	7021		5170	5160		70502	
	3/4"	1"	70510	RH-IN	5050	7011		5170	5160		70512	
	3/4"	1"	20610	LH-IN	5020	7083		5170	5160			
	3/4"	1"	20620	RH-IN	5020	7073		5170	5160			
	1"	1"	20650	LH-IN	5020	7123	5620					
	1"	1"	20660	RH-IN	5020	7113	5620					
	1"	1"		LH-IN	5701	7021		5171		20801		
	1"	1"		RH-IN	5701	7011		5171		20811		
	1"	1-1/4"	20100	LH-IN	5020	7021	5110			20101	20102	
	1"	1-1/4"	20110	RH-IN	5020	7011	5110			20111	20112	



CAS	ST STAIN	ILESS ST	EEL.	CONTENTS							
Door Size	Post Size	Part#	Swing of Door	Latch	Hinge Set	Strike/ Keeper	One Po Strike	One Pc Keeper			
1/2"	3/4"	70543	LH-IN	5023	7123		5173	5163			
1/2"	3/4"	70553	RH-IN	5023	7113		5173	5163			
3/4"	3/4"	20453	LH-IN	5033	7123		5173	5163			
3/4"	3/4"	20463	RH-IN	5033	7113		5173	5163			
3/4"	3/4"	20943	LH-IN	5033	7423		5173	5163			
3/4"	3/4"	20953	RH-IN	5033	7413		5173	5163			
3/4"	1"	20553	LH-IN	5023	7083	5623					
3/4"	1"	20563	RH-IN	5023	7073	5623					
3/4"	1"	70503	LH-IN	5050	7083		5170	5160			
3/4"	1"	70513	RH-IN	5050	7073		5170	5160			
3/4"	1"	20613	LH-IN	5023	7043	5113					
3/4"	1"	20623	RH-IN	5023	7033	5113					
1"	1"	20653	LH-IN	5033	7123	5623					
1"	1"	20663	RH-IN	5033	7113	5623					
1"	1-1/4"	20903	LH-IN	5023	7423		5173	5163			
1"	1-1/4"	20913	RH-IN	5023	7413		5173	5163			
1"	1-1/4"	20103	LH-IN	5023	7083	5113					
1"	1-1/4"	20113	RH-IN	5023	7073	5113					
1"	1-1/4"	20123	LH-IN	5023	7123	5113					
1"	1-1/4"	20133	RH-IN	5023	7113	5113					



	STAM	PED STA	AINLESS	STEEL		CONT	ENTS	
	Door Size	Post Size	Part#	Swing of Door	Latch	Hinge Set	One Pc Strike	One Pc Keeper
	3/4"	3/4"	20459	LH-IN	6309	7123	6329	6319
	3/4"	3/4"	20469	RH-IN	6309	7113	6329	6319
	3/4"	3/4"	20949	LH-IN	6309	7083	6369	6499
	3/4"	3/4"	20959	RH-IN	6309	7073	6369	6499
	3/4"	1"	20019	LH-IN	6409	7043		6539
	3/4"	1"	20029	RH-IN	6409	7033		6539
2"	3/4"	1"	20559	LH-IN	6309	7083	6369	6499
	3/4"	1"	20569	RH-IN	6309	7073	6369	6499
İ	7/8"	1-1/4"	21909	LH-IN	6309	7423	6389	6499
	7/8"	1-1/4"	21919	RH-IN	6309	7413	6389	6499
	1"	1"	20109	LH-IN	6309	7089	6449	6499
	1"	1"	20119	RH-IN	6309	7079	6449	6499

J9-12 Toll Free: 800-678-1919 Fax: 888-250-3960 e-mail: blainehdw@aol.com 17319 Blaine Drive, Hagerstown, Md 21740-2394 web address: www.blainewindow.com




# **Surface Mounted Door Packs**

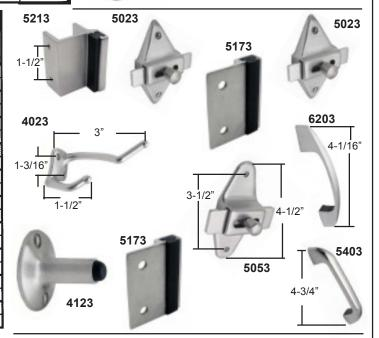
All packs are supplied with series #4020 door hooks and mounting hardware

# Outswing

CHR	OME PL	ATED ZA	MAC		C	ONTEN	rs		ALSO AVA	ALSO AVAILABLE IN		
DOOR SIZE	POST SIZE	PART#	SWING OF DOOR	LATCH	HINGE SET	STRIKE/ KEEPER	ONE PC. STRIKE	DOOR PULL	CHROME PLATED BRASS	POLISHED BRASS		
1/2"	1/2"	20530	LH-OUT	5020	7011		5170	6200				
1/2"	1/2"	20540	RH-OUT	5020	7021		5170	6200				
1/2"	3/4"	20430	LH-OUT	5020	7011		5170	6200				
1/2"	3/4"	20440	RH-OUT	5020	7021	Ī	5170	6200				
3/4"	3/4"	20470	LH-OUT	5020	7011		5170	6200		20472		
3/4"	3/4"	20480	RH-OUT	5020	7021		5170	6200		20482		
3/4"	1"	20570	LH-OUT	5020	7011		5170	6200	20571			
3/4"	1"	20580	RH-OUT	5020	7021		5170	6200	20581			
3/4"	1"	70520	LH-OUT	5020	7011		5170	5400		70522		
3/4"	1"	70530	RH-OUT	5020	7021		5170	5400		70532		
3/4"	1"	20630	LH-OUT	5020	7073		5170	6200				
3/4"	1"	20640	RH-OUT	5020	7083		5170	6200				
1"	1"	20670	LH-OUT	5020	7113		5170	6200				
1"	1"	20680	RH-OUT	5020	7123		5170	6200				
1"	1"		LH-OUT	5701	7011		5171	5401	20821			
1"	1"		RH-OUT	5701	7021		5171	5401	20831			
1"	1-1/4"	20200	LH-OUT	5020	7011	5210		6200	20201	20202		
1"	1-1/4"	20210	RH-OUT	5020	7021	5210		6200	20211	20212		



CAS	ST STAIR	NLESS ST	EEL			CON	TENTS		
DOOR SIZE	POST SIZE	PART#	SWING OF DOOR	LATCH	HINGE SET	STRIKE/ KEEPER	ONE PC. STRIKE	DOOR PULL	DOOR STOP
1/2"	3/4"	70563	LH-OUT	5023	7113		5173	6203	
1/2"	3/4"	70573	RH-OUT	5023	7123		5173	6203	
3/4"	3/4"	20473	LH-OUT	5023	7113		5173	6203	
3/4"	3/4"	20483	RH-OUT	5023	7123		5173	6203	
3/4"	3/4"	20963	LH-OUT	5023	7413		5173	6203	
3/4"	3/4"	20973	RH-OUT	5023	7423		5173	6203	
3/4"	1"	20573	LH-OUT	5023	7073	5723		6203	
3/4"	1"	20583	RH-OUT	5023	7083	5723		6203	
3/4"	1"	70523	LH-OUT	5050	7073		5170	5400	-
3/4"	1"	70533	RH-OUT	5050	7083		5170	5400	
3/4"	1"	20633	LH-OUT	5023	7033	5213		6203	
3/4"	1"	20643	RH-OUT	5023	7043	5213		6203	
1"	1"	20673	LH-OUT	5023	7113	5723		6203	
1"	1"	20683	RH-OUT	5023	7123	5723		6203	
1"	1-1/4"	20923	LH-OUT	5023	7413		5173	6203	4123
1"	1-1/4"	20933	RH-OUT	5023	7423		5173	6203	4123
1"	1-1/4"	20203	LH-OUT	5023	7073	5213		6203	
1"	1-1/4"	20213	RH-OUT	5023	7083	5213		6203	
1"	1-1/4"	20223	LH-OUT	5023	7113	5213		6203	4123
1"	1-1/4"	20233	RH-OUT	5023	7123	5213		6203	4123



STAM	PED STA	AINLESS	STEEL		C	ONTENT	ſS	
DOOR SIZE	POST SIZE	PART#	SWING OF DOOR	LATCH	HINGE SET	STRIKE/ KEEPER	DOOR PULL	DOOR STOP
3/4"	3/4"	20479	LH-OUT	6309	7113	6329	6419	
3/4"	3/4"	20489	RH-OUT	6309	7123	6329	6419	]
3/4"	3/4"	20969	LH-OUT	6309	7413	6379	6203	
3/4"	3/4"	20979	RH-OUT	6309	7423	6379	6203	
3/4"	1"	20039	LH-OUT	6309	7033	6569	6419	4129
3/4"	1"	20049	RH-OUT	6309	7043	6569	6419	4129
3/4"	1"	20579	LH-OUT	6309	7089	6379	6419	
3/4"	1"	20589	RH-OUT	6309	7079	6379	6419	
7/8"	1-1/4"	21929	LH-OUT	6309	7413	6399	6419	
7/8"	1-1/4"	21939	RH-OUT	6309	7423	6399	6419	
1"	1"	20209	LH-OUT	6309	7079	6559	6419	
1"	1"	20219	RH-OUT	6309	7089	6559	6419	



Toll Free: 800-678-1919 Fax: 888-250-3960 e-mail: blainehdw@aol.com J9-13 17319 Blaine Drive, Hagerstown, Md 21740-2394 web address: www.blainewindow.com

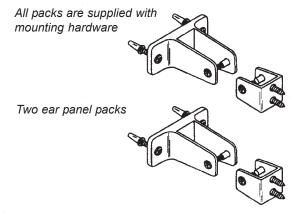


# **Prepackaged Hardware**

# TWO EAR PANEL PACKS

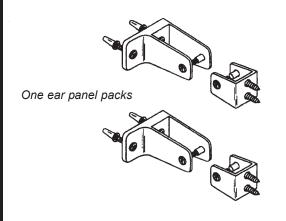
	PART#	CONT	ENTS		AL	.so availabi	E IN	
PANEL SIZE	CHROME PLATED ZAMAC	WALL BRACKET	"U" Bracket	CHROME PLATED BRASS	POLISHED BRASS	CAST STAINLESS STEEL	ALUMINUM EXTRUSION	STAMPED STAINLESS STEEL
1/2"	15000	1560	1870			15003		15009
3/4"	15010	1620	1890			15013		15019
7/8"	15020	1630	1900	15021	15022	15023		15029
1"	15030	1750	1910	15031	15032	15033	15034	15039
1-1/4"	15040	1830	1940		15042	15043		15049
			1	HREE BRACK	ET PACKS			
1/2"	15170	1560	1870			15173	15174	15179
3/4"	15160	1620	1890		-	15163		15169
7/8"	15150	1630	1900	15151	15152	15153		15159
1"	15980	1750	1910			15983		
1-1/4"			lnq	uire About Sp	ecial Reques	t Orders		

# Panel & Pilaster Packs



# ONE EAR PANEL PACKS

	PART#	CONT	TENTS		AL	.so availabl	E IN		
PANEL SIZE	CHROME PLATED ZAMAC	WALL BRACKET	"U" Bracket	CHROME PLATED BRASS	POLISHED BRASS	CAST STAINLESS STEEL	ALUMINUM EXTRUSION	Stamped Stainless Steel	
1/2"	15110	1570	1870			15113		15119	
3/4"	15100	1640	1890			15103		15109	
7/8"	15090	1650	1900	15091	15091 15092 15093				
1"	15050	1760	1910	15051	15052	15053	15054	15059	
1-1/8"	15130	18204							
1-1/4"	15140	1840	1940	15141	15142	15143	15144	15149	
			1	HREE BRACK	ET PACKS				
1/2"		1570	1870			15573		15579	
3/4"		1640	1890			715103		715109	
7/8"	715090	1650	1900						
1"	15080	1760	1910	15081	15082	15083	15084	15089	
1-1/8"		· ·	lnq	uire About Sp	ecial Reques	Orders			
1-1/4"		·	lnq	uire About Sp	ecial Reques	t Orders			



# ONE EAR PILASTER PACKS

	PART#	CONTENTS	ALSO AVAILABLE IN								
PANEL Size	CHROME PLATED ZAMAC	WALL BRACKET	CHROME PLATED BRASS	POLISHED BRASS	CAST STAINLESS STEEL	ALUMINUM EXTRUSION	STAMPED STAINLESS STEEL				
1/2"	15190	1570			15193		15199				
3/4"	15810	1640			15813		15819				
7/8"	15820	1650	15821	15822	15823		15829				
1"	15250	1760	15251	15252	15253	15254	15259				
1-1/8"	15210	18204					15219				
1-1/4"	15230	1840	15231	15232	15233	15234	15239				
1-1/4"	15240	1850	15241	15242	15243		15249				



One ear pilaster packs



# TWO EAR PILASTER PACKS

	PART#	CONTENTS	ALSO AVAILABLE IN							
PANEL SIZE	CHROME PLATED ZAMAC	Wall Bracket	CHROME PLATED BRASS	POLISHED BRASS	CAST STAINLESS STEEL	ALUMINUM EXTRUSION	STAMPED STAINLESS STEEL			
1/2"	15200	1560			15203	15204	15209			
3/4"	15840	1620			15843		15849			
7/8"	15850	1630	15851	15852	15853		15859			
1"	15280	1750	15281	15282	15283	15284	15289			
1-1/4"	15220	1830	15221	15222	15223		15229			
1-1/4"	15870	1810	15871		15873		15879			



Two ear pilaster packs



Toll Free: 800-678-1919 Fax: 888-250-3960 J9-14 e-mail: blainehdw@aol.com 17319 Blaine Drive, Hagerstown, Md 21740-2394 web address: www.blainewindow.com



BRACKET

2150 (2-PC)

2170 (1-PC)

2170 (2-PC)

1350 (3-PC) 6675 (1-PC)

1350 (3-PC) 6715 (2-PC)

2150 (1-PC) 6660 (1-PC)

2150 (1-PC) 6670 (1-PC)

6675 (1-PC)

STEEL

15793

15703

STEEL

15799

15709

15729

15739

7AMAC

15790

15700

15710

15720

15730

15740

15750

ALL

1"

1/2" to 1'

1/2" to 1'

1-1/4"

1-1/4"



#### ALCOVE PACKS Alcove, Urinal, Angle Bracket, Headrail Packs **CONTENTS** ALSO AVAILABLE IN All packs are PANEL CHROME BRACKET STAMPED CHROME CAST ALUMINUM EXTRUSION ALCOVE HEADRAIL POLISHED WALL supplied with SIZE SIZE PLATED PLATED STAINLESS STAINLESS TYPE BRACKET BRACKET BRASS mounting ZAMAC BRASS STEEL ALL 1/4" Offsets 15300 8340 hardware 15301 15302 15303 15309 1/2" 3/4" 15350 1560 8340 15353 15359 2-EAR 3/4" 3/4" 15660 1623 8369 15663 2-EAR 15669 Alcove Packs 3/4" 15310 1620 8340 15313 2-EAR 15319 (Two Ear) 1" 15680 1640 8340 3/4' 1-EAR 7/8 15320 1630 8340 15321 15322 15323 2-EAR 15329 7/8" 15380 1630 8340 2170 2-EAR 7/8" 15690 1650 8340 1-EAR 1" 1" 15670 1760 8369 15679 1-EAR 1" 1-1/4 15330 1750 8340 15331 15332 15333 15334 15339 2-EAR 1" 1-1/4" 15360 1760 8340 15362 15363 15364 15369 1-EAR Alcove Packs 1" 1-1/4" 15370 1750 1550 2-EAR (One Ear) **URINAL SCREEN PACKS** PART# CONTENTS ALSO AVAILABLE IN SCREEN BRACKET CHROME CHROME CAST STAMPED WALL POLISHED ALUMINUM SIZE TYPE PLATED. PLATED STAINLESS STAINLESS Bracke **EXTRUSION** ZAMAC BRASS STEEL STEEL 15470 1320 15471 15472 15473 15479 ANGLE X-LONG ALL Urinal Screen Packs 15390 1480 15393 15399 15410 3/4" 1590 15413 15419 15420 1600 7/81 15421 15422 15429 15423 15430 1610 15431 15432 15433 15434 15439 15440 1280 15441 15442 15443 15449 2-PC X-LONG 1" 15510 1280 15511 15512 15513 15519 X-LONG 1-1/4" 15450 107720 15451 15452 15453 15459 1-1/4" 15460 1330 15469 2-PC X-LONG 1-1/4" 15500 1330 15509 X-LONG ANGLE BRACKET PACKS ALSO AVAILABLE IN PART# **CONTENTS** PANEL CHROME CHROME STAMPED CAST WALL POLISHED SIZE STAINLESS PLATED PLATED STAINLESS BRACKET BRASS ZAMAC BRASS STEEL ALL 15480 1320 (2-SET) X-LONG 15481 15483 15489 Angle Bracket Packs ALL 15490 1320 (1-SET) X-LONG 15491 15492 15493 15499 ALL 15520 1860 (2-SET) 15521 15522 15523 15529 ALL 15530 1860 (1-SET) 15531 15532 15533 15539 **HEADRAIL CORNER PACKS** PART# CONTENTS ALSO AVAILABLE IN PANEL Headrail Corner CHROME CAST STAMPED ALUMINUM PLATED J-BRACKE STAINI FS9 STAINLESS Pack **PLUG EXTRUSION** ZAMAC STEEL STEEL 6675 15803 **HEADRAIL MOUNTING PACKS** 15800 PART# CONTENTS ALSO AVAILABLE IN **SCREEN** CHROME STAMPED CAST MOUNTING END PLUG SIZE PLATED **STAINLESS** Headrail Mounting

J9-15 Toll Free: 800-678-1919 Fax: 888-250-3960 e-mail: blainehdw@aol.com 17319 Blaine Drive, Hagerstown, Md 21740-2394 web address: www.blainewindow.com

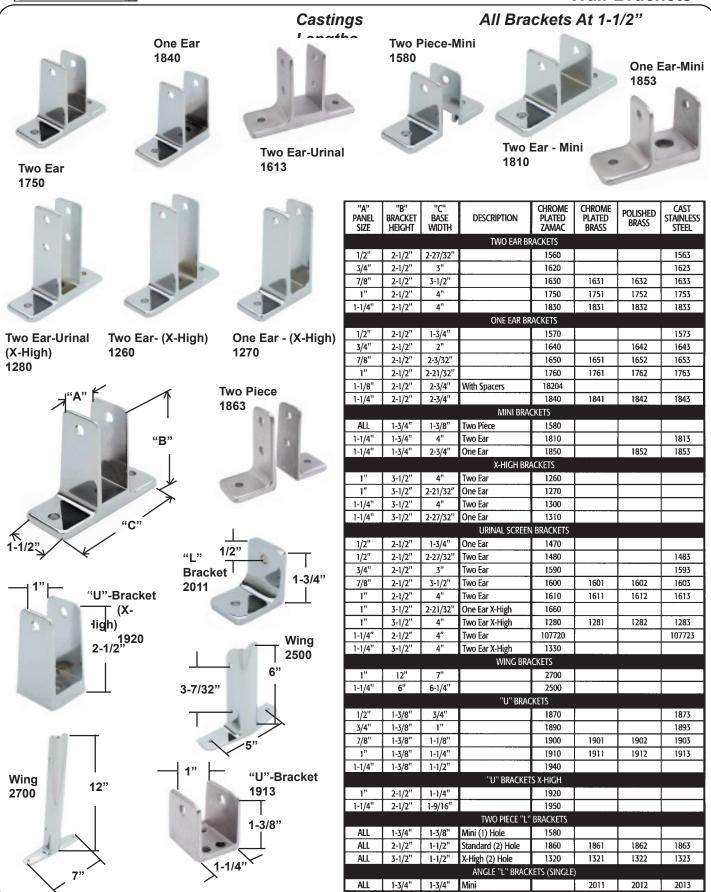
15730

15750

Packs

15790

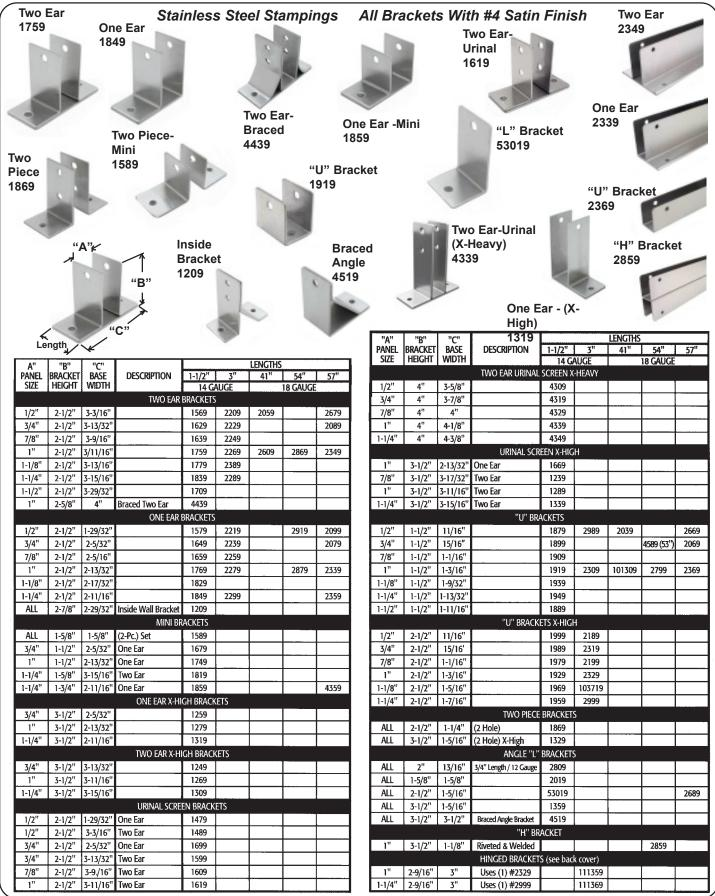




J9-16 Toll Free: 800-678-1919 Fax: 888-250-3960 e-mail: blainehdw@aol.com 17319 Blaine Drive, Hagerstown, Md 21740-2394 web address: www.blainewindow.com

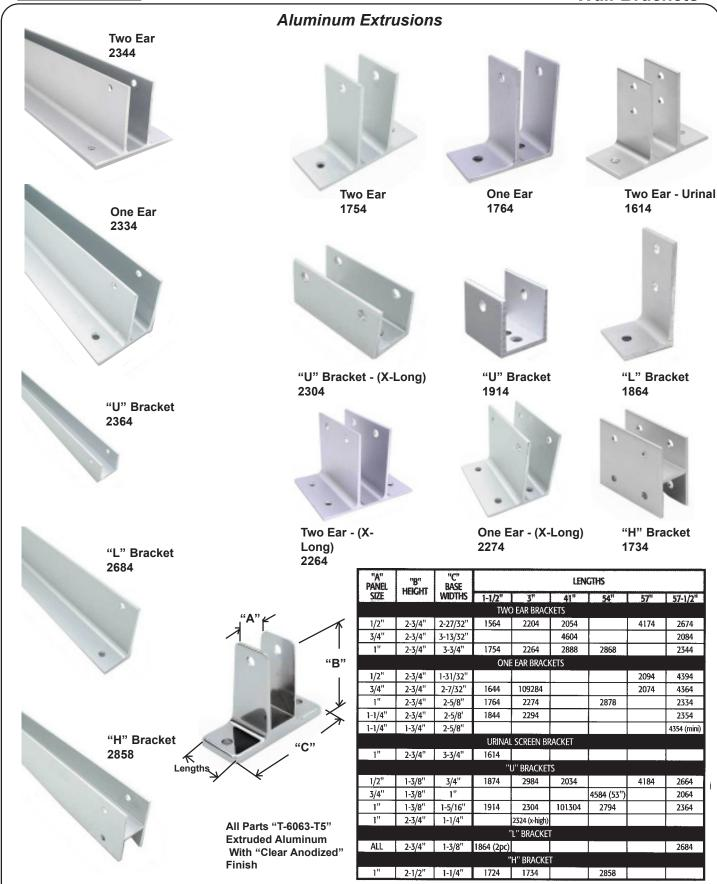






Toll Free: 800-678-1919 Fax: 888-250-3960 e-mail: blainehdw@aol.com <sup>J9-17</sup> 17319 Blaine Drive, Hagerstown, Md 21740-2394 web address: www.blainewindow.com





J9-18 Toll Free: 800-678-1919 Fax: 888-250-3960 e-mail: blainehdw@aol.com 17319 Blaine Drive, Hagerstown, Md 21740-2394 web address: www.blainewindow.com



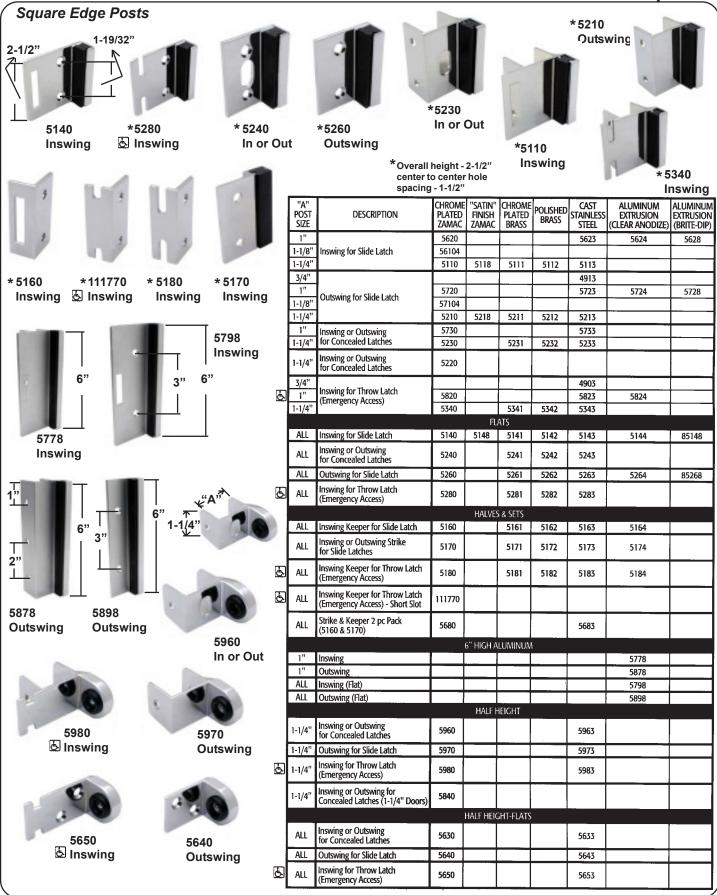
# Surface Mounted Hinges



Toll Free: 800-678-1919 Fax: 888-250-3960 e-mail: blainehdw@aol.com J9-19 17319 Blaine Drive, Hagerstown, Md 21740-2394 web address: www.blainewindow.com







J9-20 Toll Free: 800-678-1919 Fax: 888-250-3960 e-mail: blainehdw@aol.com 17319 Blaine Drive, Hagerstown, Md 21740-2394 web address: www.blainewindow.com



# Strike & Keepers

	Round Edge	e Pos	ts	
"A" POST SIZE	DESCRIPTION	CHROME PLATED ZAMAC	CHROME PLATED BRASS	Cast Stainless Steel
1-1/4"	Inswing for Slide Latch	5310	5311	
1-1/4"	Inswing or Outswing for Concealed Latch with Flat Bar	5320	5321	
1-1/4"	Inswing for Throw Latch (Emergency Access)	5330		
1-1/4"	Outswing for Slide Latch	5410	5411	
1-1/4"	Inswing or Outswing for Concealed Latch with Round Bar	5430	5431	
1-1/4"	Inswing or Outswing for Concealed Latch	5550		
	HALF HEIGI	HT		
1-1/4"	Inswing or Outswing for Concealed Latch	5470		
1-1/4"	Inswing or Outswing for Concealed Latch with Round Bar	5510	5511	5513
1-1/4"	Inswing or Outswing for Concealed Latch with Flat Bar	5520		
1-1/4"	Outswing for Slide Latch	5570		5573
1-1/4"	Inswing for Throw Latch (Emergency Access)	5580		5583
1-1/4"	Inswing or Outswing for Concealed Latch	5590		



# Stamped Stainless Steel Square Edge Posts\*

lai	npe	a Stairness Steer Squar	e Eug
	DOOR SIZE	DESCRIPTION	Stamped Stainless Steel
i		INSWING	
	1/2"	Inswing Strike	6349
	3/4"	Inswing Strike	6369
	7/8"	Inswing Strike	6389
	1"	Inswing Strike	6449
	1-1/8"	Inswing Strike	6429
	All	Keeper for Above Strikes	6499
6	All	Keeper for Above Strikes (Emergency Access)	6789
	3/4"	Inswing Strike & Keeper - with Tab	6469
	All	Inswing or Outswing Strike - One Piece	6329
	All	Inswing Keeper - One Piece	6319
		INSWING-FLATS	
	3/4"	Inswing Strike & Keeper	5147509
	7/8"	Inswing Strike & Keeper	5148759
	1"	Inswing Strike & Keeper	5141009
	1-1/4"	Inswing Strike & Keeper	5141259
	3/4"	Inswing Strike & Keeper (Emergency Access)	5287509
<b>&amp;</b>	7/8"	Inswing Strike & Keeper (Emergency Access)	5288759
(2)	1"	Inswing Strike & Keeper (Emergency Access)	5281009
	1-1/4"	Inswing Strike & Keeper (Emergency Access)	5281259
		OUTSWING	
	1/2"	Outswing Strike & Keeper	6359
	3/4"	Outswing Strike & Keeper	6379
	7/8"	Outswing Strike & Keeper	6399
	1"	Outswing Strike & Keeper	6459
	1-1/8"	Outswing Strike & Keeper	6599
	1/2"	Outswing Strike & Keeper (Emergency Access)	6899
6	3/4"	Outswing Strike & Keeper (Emergency Access)	6569
	I"	Outswing Strike & Keeper (Emergency Access)	6559
		OUTSWING-FLATS	
	1/2"	Outswing Strike & Keeper	5265009
	3/4"	Outswing Strike & Keeper	5267509
	7/8"	Outswing Strike & Keeper	5268759
	1/2"	Outswing Strike & Keeper (Emergency Access)	6435009
6	3/4"	Outswing Strike & Keeper (Emergency Access)	6437509
	1"	Outswing Strike & Keeper (Emergency Access)	6431009



Toll Free: 800-678-1919 Fax: 888-250-3960 e-mail: blainehdw@aol.com <sup>J9-21</sup> 17319 Blaine Drive, Hagerstown, Md 21740-2394 web address: www.blainewindow.com




# Color Selection Guide for Powder Coated Steel Partitions

Quick Ship



53 Ivory



72 Almond

Also Available in: Black White Stainless Steel



22 Sky Blue



52 Tan



51 Sand



43 Dark Green



30 Light Gray



90 Terra Cotta



50 Brown



21 Light Blue



31 Dark Gray



75 American Rose



70 Burgundy



78 Royal Blue


NOTE: All colors and patterns are printed reproductions showing approximate color only.

Blaine Window Hardware assumes no responsibility for absolute color fidelity.

Toll Free: 800-678-1919 Fax: 888-250-3960 web: www.blainewindow.com e-mail: blainehdw@aol.com



# Color Selection Guide for Plastic Laminate Partitions



NOTE: All colors and patterns are printed reproductions showing approximate color only.

Blaine Window Hardware assumes no responsibility for absolute color fidelity.

Toll Free: 800-678-1919 Fax: 888-250-3960 web: www.blainewindow.com e-mail: blainehdw@aol.com



# Color Selection Guide for Solid Plastic Partitions

# CLASSICS

























IMPRESSIONS

















**EVERTUFF EX** 







EX02 Beige EX60 Metallic Grey EX05 Black

NOTE: All colors and patterns are printed reproductions showing approximate color only.

Blaine Window Hardware assumes no responsibility for absolute color fidelity.

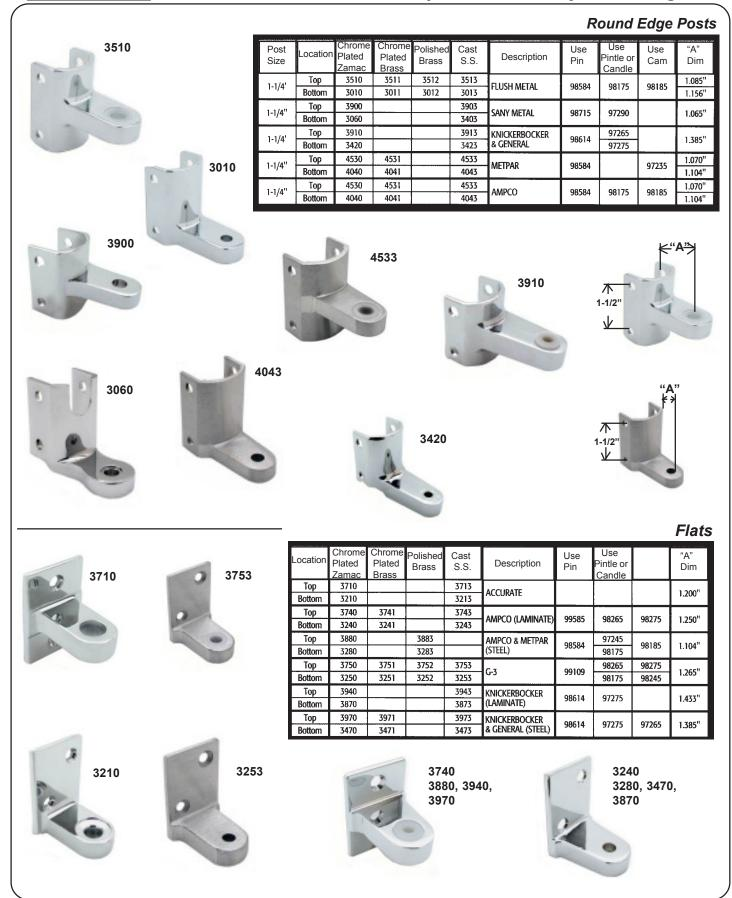




Toll Free: 800-678-1919 Fax: 888-250-3960 e-mail: blainehdw@aol.com 17319 Blaine Drive, Hagerstown, Md 21740-2394 web address: www.blainewindow.com

J9-25





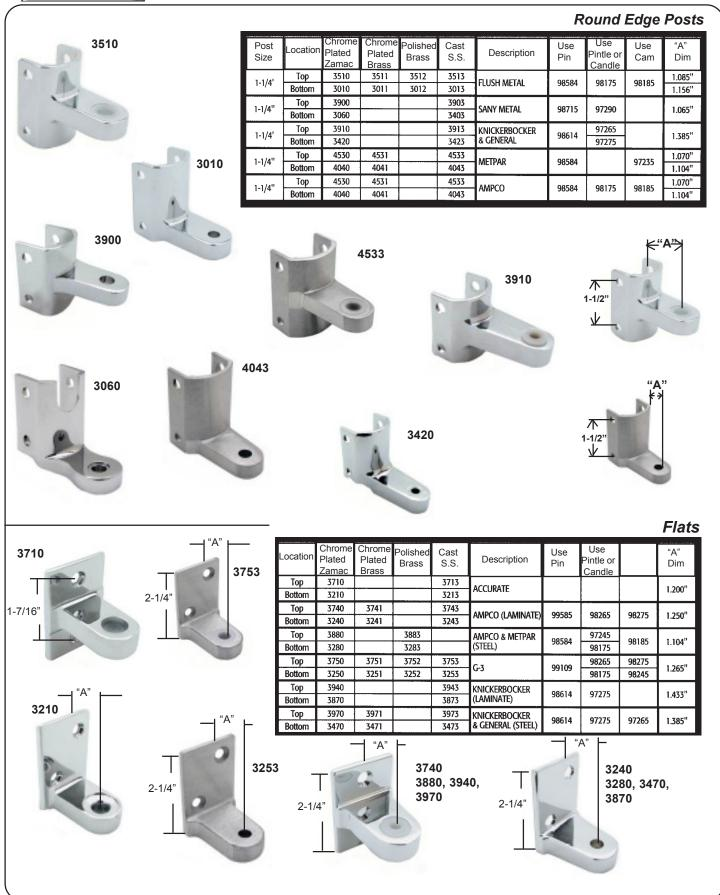
J9-26 Toll Free: 800-678-1919 Fax: 888-250-3960 e-mail: blainehdw@aol.com 17319 Blaine Drive, Hagerstown, Md 21740-2394 web address: www.blainewindow.com





Toll Free: 800-678-1919 Fax: 888-250-3960 e-mail: blainehdw@aol.com 17319 Blaine Drive, Hagerstown, Md 21740-2394 web address: www.blainewindow.com


J9-27



J9-28 Toll Free: 800-678-1919 Fax: 888-250-3960 e-mail: blainehdw@aol.com 17319 Blaine Drive, Hagerstown, Md 21740-2394 web address: www.blainewindow.com



# Concealed Latches & Knob Sets



Toll Free: 800-678-1919 Fax: 888-250-3960 e-mail: blainehdw@aol.com J9-29 17319 Blaine Drive, Hagerstown, Md 21740-2394 web address: www.blainewindow.com



# Pilaster Shoes & Anchoring Devices



All shoes are made of 22 gauge #304 stainless steel with #4 satin finish



# \*3" HIGH PILASTER SHOES

\*4" HIGH PILASTER SHOES

Length			Wi	dth			1			Wi	dth		
raigu	1/2"	3/4"	7/8"	1"	1-1/8"	1-1/4"	Length	1/2"	3/4"	7/8"	1"	1-1/8"	1-1/4"
2"	36029	35029	31029	34029	33029	32029	2"	46029	45029	41029	44029	43029	42029
3"	36039	35039	31039	34039	33039	32039	3"	46039	45039	41039	44039	43039	42039
4"	36049	35049	31049	34049	33049	32049	4"	46049	45049	41049	44049	43049	42049
5"	36059	35059	31059	34059	33059	32059	5"	46059	45059	41059	44059	43059	42059
6"	36069	35069	31069	34069	33069	32069	6"	46069	45069	41069	44069	43069	42069
7"	36079	35079	31079	34079	33079	32079	7"	46079	45079	41079	44079	43079	42079
8"	36089	35089	31089	34089	33089	32089	8"	46089	45089	41089	44089	43089	42089
9"	36099	35099	31099	34099	33099	32099	9"	46099	45099	41099	44099	43099	42099
10"	36109	35109	31109	34109	33109	32109	10"	46109	45109	41109	44109	43109	42109
11"	36119	35119	31119	34119	33119	32119	11"	46119	45119	41119	44119	43119	42119
12"	36129	35129	31129	34129	33129	32129	12"	46129	45129	41129	44129	43129	42129
13"	36139	35139	31139	34139	33139	32139	13"		45139	41139	44139	43139	42139
14"	36149	35149	31149	34149	33149	32149	14"	46149	45149	41149	44149	43149	42149
15"		35159	31159	34159	33159	32159	15"		45159		44159	43159	42159
16"	36169	35169	31169	34169	33169	32169	16"	46169	45169	41169	44169	43169	42169
17"		35179	31179	34179	33179	32179	17"			41179	44179		42179
18"	36189	35189	31189	34189	33189	32189	18"	46189	45189	41189	44189	43189	42189
19"	36199	35199		34199	33199	32199	19"			41199	44199	43199	42199
20"	36209	35209	31209	34209	33209	32209	20"	46209	45209	41209	44209	43209	42209
21"		35219	31219	34219		32219	21"		45219	41219	44219	43219	42219
22"	36229	35229	31229	34229	33229	32229	22"	46229	45229	41229	44229	43229	42229
23"		35239	31239	34239		32239	23"			41239	44239		42239
24"	36249	35249	31249	34249	33249	32249	24"	46249	45249	41249	44249	43249	42249
25"	36259	35259	31259	34259	33259	32259	25"		45259	41259	44259	43259	42259
26"	36269	35269		34269	33269	32269	26"	46269	45269		44269	43269	42269
28"	36289	35289	31289	34289	33289	32289	28"	46289	45289		44289	43289	42289
30"	36309	35309	31309	34309	33309	32309	30"	46309	45309	41309	44309	43309	42309

4" HIGH 'OFFSET' PILASTER SHOES

Length	Width*						
rengu	1/2"	3/4"	l"				
2"	56029	55029	54029				
3"	56039	55039	54039				
4"	56049	55049	54049				
5"	56059	55059	54059				
6"	56069	55069	54069				
7"	56079	55079	54079				
8"	56089	55089	54089				
9"	56099	55099	54099				
10"	56109	55109	54109				
12"	56129	55129	54129				
14"	56149	55149	54149				
16"	56169	55169	54169				
18"	56189	55189	54189				
20"	56209	55209	54209				
22"	56229	55229	54229				
24"	56249	55249	54249				

widths measured at top opening

# \*Custom sizes available upon request. Open ended available in all sizes.



# ANCHOR SHOES

8503

Length	W	dth	Length		Width			
ccissor	1-1	/4"			1	II .		
2"	61029			3"	30039	48039		
3"	61039	62039		4"	30049	48049		
4"	61049	62049		5"	30059	48059		
5"	61059	62059		6"	30069	48069		
6"	61069	62069		7"	30079	48079		
7"	61079	62079		8"	30089	48089		
8"	61089	62089		9"	30099	48099		
9"		62099		10"	30109	48109		
10"	61109	62109		11"	30119			
12"	61129	62129		12"	30129	48129		
14"		62149		14"	30149	48149		
18"	61189	62189		16"	30169			
20"	61209			18"	30189	48189		
21"		62219		20"	30209			
24"	61249	62249		22"	30229			
30"		62309		24"	30249	48249		

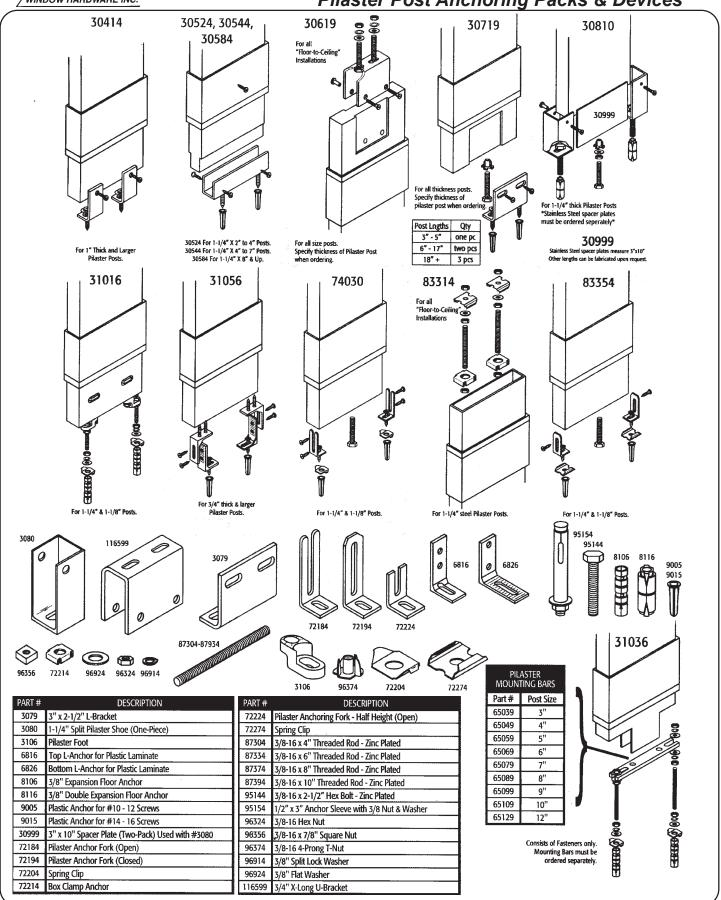
PART#	DESCRIPTION
3030	1-1/4" Pilaster Shoe (Use with #98334 Tube)
3040	1-3/4" Pilaster Shoe (Use with #98434 Tube)
6000	1-1/4" x 3" Post Shoe
8503	1-1/4"Pilaster Anchor Bracket (11-1/2" - 14" Range)
85083	1-1/4"Pilaster Anchor Bracket (9-1/2" - 12" Range)
85093	1-1/4"Pilaster Anchor Bracket (7-1/2" - 10" Range)
8513	1-1/4"Pilaster Anchor Bracket - One Ear (11-1/2" - 14" Range)
85183	1-1/4"Pilaster Anchor Bracket - One Ear (9-1/2" - 12" Range)
85193	1-1/4"Pilaster Anchor Bracket - One Ear (7-1/2" - 10" Range)

85083 85093 85183 85193 3040 6000

J9-30 Toll Free: 800-678-1919 Fax: 888-250-3960 e-mail: blainehdw@aol.com 17319 Blaine Drive, Hagerstown, Md 21740-2394 web address: www.blainewindow.com



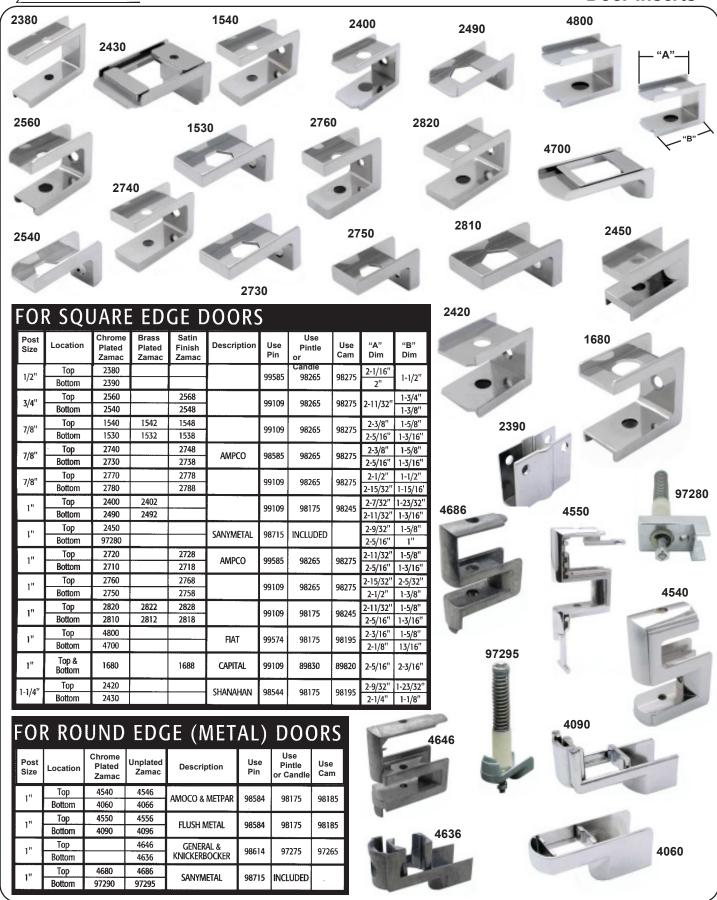
Pilaster Post Anchoring Packs & Devices



Toll Free: 800-678-1919 Fax: 888-250-3960 e-mail: blainehdw@aol.com J9-31 17319 Blaine Drive, Hagerstown, Md 21740-2394 web address: www.blainewindow.com







J9-32 Toll Free: 800-678-1919 Fax: 888-250-3960 e-mail: blainehdw@aol.com 17319 Blaine Drive, Hagerstown, Md 21740-2394 web address: www.blainewindow.com

# Alcove Clips & End Plugs



6690



6700

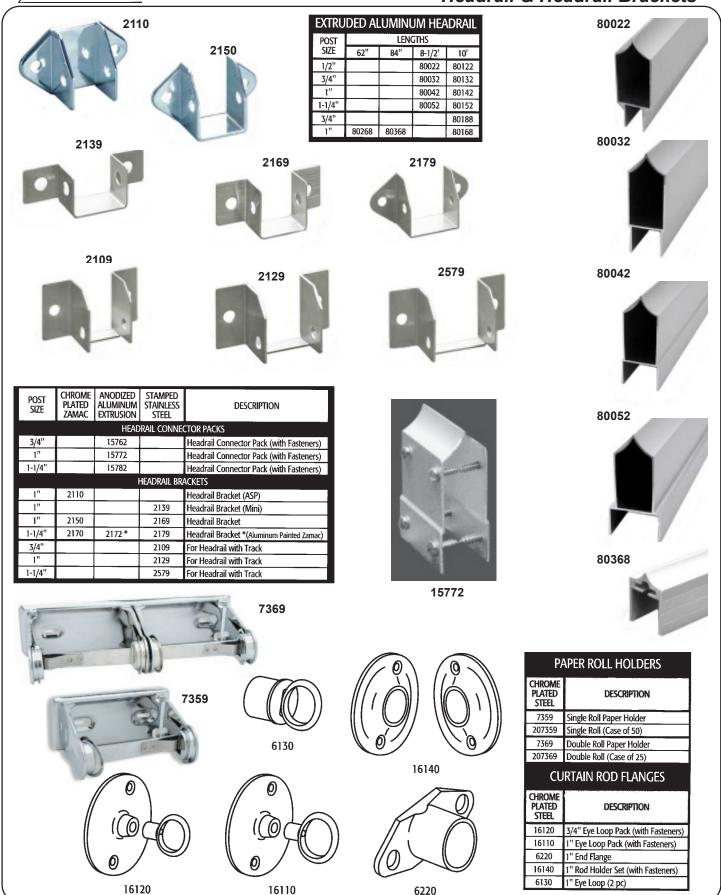
6710

		SQUARE TUBING							
ALUM	INUM	DESCRIPTION							
983	34	1-1/4" x 10' Length (Use with #3030 Post Shoe)							
984	134	1-3/4" x 10' Length (Use with #3040 Post Shoe)							
	HEAT SINK ("T" Style)								
ALUM	INUM	DESCRIPTION							
811	72	1" x 10' Length							
811	182	1" x 5' Length							
	F	POST CAPS & PLUGS							
CHROME PLATED ZAMAC	NYLON	DESCRIPTION							
6500		1-3/4" Square Post Cap							
	6515	1-3/4" Square Post Plug							
		CURTAIN HOOKS							
BRASS NICKEL PLATED	Stainless Steel	DESCRIPTION							
6281		For 1-1/8" Square & Round							
	6290	Used with Headrail Containing Curtain Tracks							

Toll Free: 800-678-1919 Fax: 888-250-3960 e-mail: blainehdw@aol.com J9-33 17319 Blaine Drive, Hagerstown, Md 21740-2394 web address: www.blainewindow.com



# Headrail & Headrail Brackets



J9-34 Toll Free: 800-678-1919 Fax: 888-250-3960 e-mail: blainehdw@aol.com 17319 Blaine Drive, Hagerstown, Md 21740-2394 web address: www.blainewindow.com



# Screw Packs & Fasteners

<u>SCR</u>		PACK	S	· Commence of the commence of	2-2-2-2-7-8-1			20000000000		MISCE	LLANE	:UUS	TOGGLE B	
		EWAY			LOBE		For Material		DESCE	RIPTION	ZINC PLATED	STAINLESS		
CHROME PLATED	CHROME PLATED	BRASS PLATED	STAINLESS	CHROME PLATED	STAINLESS	USED FOR	Thickness		DESCR	artion	STEEL	STEEL	(S)	
STEEL	BRASS	STAINLESS	STEEL	STEEL	STEEL		or Depth	1/4-20	x 3" Toggle Bolt	Assembly (Pan Hea	ad) 89904	Security Security		
10	11	12	19	60010	60019	1-1/4" Hinge or Strike and Keeper	1-1/4"			t Assembly (Flat Hea				
20	21	22	29	60020	60029	1" Wall Bracket	1"	1/4-20	Toggle Wing		96164			HEX BOLT
30		32	39	60030	60039	"U" Bracket	7/8" to 1-1/4"	1/4" Fl	at Washer		96814		M	HEX BULI
40	41	42	49	60040	60049	Two Piece Wall Bracket	7/8" to 1-1/4"	1/4" Fe	nder Washer			96819		FLAT
50		52	59	60050	60059	5020 Slide Latch	7/8" to 1-1/4"		olit Lock Washer	•	96834		HEX NUT	WASHER
60		62	69	60060	60069	5020 Slide Latch and Door Pull	5/8" to 1-1/8"	-, -	8 x 3" Hex Bolt		94964			
70			79			Urinal Screen Bracket	7/8" to 1-1/4"	1, 1	8 Hex Locknut -		96274		0	0
80	81	82	89	60080	60089	5050 or 5151 Latches	1"		8 Internal Lock		96884		SPLIT LOCK	$\sim$
90		92 102	99 109	60090	60099	5050 Latch and Door Pull	1" to 1-1/4"	.,	8 External Lock		96894		WASHER	WASHE
100 110		102	109	60100 60110	60109	Hook or Door Stop Paper Roll Holder (#12 x 1-1/2" Screws)	7/8" Min. 1" Min.	_	x 2-1/2" Hex Bo Hex Nut	ЭIC	95144 96324	96329		Æ
120				60120		Paper Roll Holder (#14 x 1-1/2" Screws)	1" Min.		x 7/8" Square N	slut	96356	90329	TUDE 4 0 CO	
130				60130		Flat Strike & Keeper	1" Min,	3/8-16		vut	96374		THREADED WIRE	
140	141	142	149	60140	60149	1-1/4" Wall Bracket	1-1/4"		at Washer		96924			
150						3040 Pilaster Shoe	1-3/4"		plit Lock Washer	·	96914			
160	161	162	169	60160	60169	8340 Alcove Clips (2 pc)	1" to 1-1/4"			for Oval Head Screw	96623			<b>3</b>
220		222	229:		60229	5400 Door Pull	7/8" to 1-1/4"			ADED WIRE 8				THREADED ROD
240			249		60249	5701/5703 Throw Latch	7/8" to 1-1/8"	10.31		ADED VIINE O			<b>O</b>	KOD
250			259			6200 Door Pull	1/2" to 1"	10-24 )			87004 87024			
260			269			Open End Pilaster Shoe	5/8" Min.	10-24 )			87024			8116 95154
270			279			6251/6253 Door Pull	3/4" to 1"		(1-1/8"		87054			
			289		60289	8503 Floor Mounted Pilaster Bracket	1-1/4"		(1-3/8"		87074			$\Upsilon$ l $ h $
340			349			1/2" Wall Bracket	1/2"		(1-1/2"		87094			
350			359	60350	60359	3/4" Wall Bracket	3/4"		(1-15/16"		87134			ا للا
360	361	362	369			7/8" Wall Bracket	7/8"	3/8-16			87304		Ü,	
370	371	372	379		60379	1" Hinge or Strike and Keeper	1"	3/8-16			87334	87339		
			399			Flat Back Hinge	1-3/8" Min.	3/8-16	x 8"		87374			₩
500			509	<del>                                     </del>	60509	1-1/4" x 57-1/2" Continuous Wall Bracket	1-1/4"	3/8-16	x 10"		87394			
510 520			529			5400/5440 Door Pulls	1"	3/8-16	x 12"		87404			
320			569			1" x 57-1/2" Continuous "U" Bracket Pivot Hinge (7803)	1"		1	1	LIINICE	DNOVITTE		MADED
			579			Pivot Hinge (7813)	3/4" or 1"		SURFA	ACE HINGES		Brackets Brackets		wped Inless
580			589	<b></b>	60589	1" x 57-1/2" Continuous "U" Bracket	1"	MATERIAL THICKNESS			STRIKE	& KEEPERS	BR/	ACKETS
590			599			Hook (for 1/2" Solid Surface)	1/2"	II IICIA ILOS	BARREL	SHOULDER	BARREL.	SHOULDER	BARREL	SHOULDER
	601		609	$\vdash$		4151 Pilaster Mounted Door Stop	1-1/4"	* (p!)	NUT	SCREW	NUT	SCREW	NUT	SCREW
610			619		60619	3/4" Hinge or Strike and Keeper	3/4"	1/2"	1/2" (9703) 1/2" (9703)	3/8" (9883) 1/2" (9773)	1/2" (9703) X	1/2" (9773) X	1/2" (9709) X	3/8" (9889) X
8223						Floor Mounted 1" Aluminum U-Channel	1"	3/4"	5/8" (9713)	1/2" (9773)	5/8" (9713)	3/4" (9783)	5/8" (9719)	1/2" (9779)
114140			114149			Headrail Wall Brackets	ALL	7/8"	5/8" (9713)	3/4" (9783)	5/8" (9713)	15/16" (9793)	5/8" (9719)	3/4" (9789)
				FOR I	PIANO F	IINGES		1"	5/8" (9713)	15/16" (9793)	5/8" (9713)	1-1/16" (9803)	5/8" (9719)	15/16" (9799)
			709			Sheet Metal Screws	5/8" Min.	1-1/8"	5/8" (9713)	15/16" (9793)	5/8" (9713)	1-3/16" (9813)	5/8" (9719)	1-1/16" (9809)
			719	<del>                                     </del>		1/2" Door & Pilaster Post	1/2"	1-1/4"	5/8" (9713)	1-3/16"(9813)	5/8" (9713)	1-5/16" (9823)	5/8" (9719)	1-3/16" (9819)
			729	$\vdash$	60729	3/4" Door & Pilaster Post	3/4"	1-3/8"	5/8" (9713)	1-5/16" (9823)	Х	Х	Х	Х
$\overline{}$			739	t	60739	7/8" Door & Pilaster Post	7/8"	1-1/2"	1/2" (9703)	1-1/2" (9873)	X	Х	X	Х
			749		60749	1" Door & Pilaster Post	1"	1-5/8"	5/8" (9713)	1-1/2" (9873)	X	X	Х	X
			759		60759	1-1/4" Door & Pilaster Post	1-1/4"	1-3/4"	(2) 5/8" (9713)	1-1/8" Wire(87054)	Х	Х	Х	Х
			FOR	SURFAC	TE MOL	NTED HINGES				SIX-LOE	BE FASTEN	NERS		
			429		60429	1/2" Door - 1/2" Pilaster Post		1/2"	1/2" (88203)	3/8" (88223)	1/2" (88203)	1/2" (88233)	1/2" (88209)	3/8" (88229)
430	431	432	439		60439	1" Door - 1-1/4" Pilaster Post		5/8"	1/2" (88203)	1/2" (88233)	Х	Х	Х	Х
440	441	132	449		60449	7/8" Door - 1-1/4" Pilaster Post		3/4"	5/8" (88213)	1/2" (88233)	5/8" (88213)	3/4" (88243)	5/8" (88219)	
450	451	<del>                                     </del>	459	$\vdash$	60459	3/4" Door - 3/4" Pilaster Post		7/8"	5/8" (88213)	3/4" (88243)	5/8" (88213)	15/16" (88253)	, , ,	_ , , ,
460	461		469		60469	3/4" Door - 1" Pilaster Post		1"	5/8" (88213)	15/16" (88253)		1-1/16" (88263)		
470	471	<b>—</b>	479		60479	1" Door - 1" Pilaster Post		1-1/8"	5/8" (88213)	15/16" (88253)	, ,	1-3/16" (88273) 1-5/16" (88283)	, , ,	, ,
480	481		489		60489	1/2" Door - 1" Pilaster Post		1-1/4"	5/8" (88213) 5/8" (88213)	1-3/16" (88273) 1-5/16" (88283)	5/8" (88213) X	1-5/16" (88283) X	5/8" (88219) X	1-3/16" (882/5 X
490	491		499		60499	1/2" Door - 3/4" Pilaster Post		1-3/6	(2) 5/8" (88213)		X	X	x	X
			<u>'</u>					1-5/8"	(2) 1/2" (88203)		X	X	X	X
.50			a Tolling	CT	TEEL ZAMA	AC PLASTIC		1-3/4"		1-1/8" Wire (87054)				
.50	1A	NCHO	Kン	31	ILLE TOORIS	ic tublic					, X	l X	Х	l X
	Ar 10 and 12		KS	31	TEEL LOVIN	9005			(2) 3/0 (00213)	1 1/0 VAIIC (0703-1)	Х	Х	Х	Х
For No.		Screws	KS	31	TELL ZAVIA		9015		(2) 3/0 (00213)	1 1/0	Х	<u> </u>	Х	X
For No.	10 and 12	Screws	KS	31	810	9005 9005	9015		(2) 3/0 (00213)	11 1/0 VIII.C (0703-7)	Х	<u> </u>	Х	X
For No. For No. 3/8" Exp	10 and 12 14 and 16	Screws Screws	KS	31		9005 9005	9015		(2) 3/0 (002.13)	T 1/0 VIIIC (0/034)	X	<u> х</u>	X	X

Toll Free: 800-678-1919 Fax: 888-250-3960 e-mail: blainehdw@aol.com J9-35 17319 Blaine Drive, Hagerstown, Md 21740-2394 web address: www.blainewindow.com



#### **MACHINE SCREWS**

SIZE/HEAD TYPE	CHROME PLATED STEEL	CHROME PLATED BRASS	BRASS PLATED STAINLESS	ZINC PLATED STEEL	STAINLESS STEEL
8-32 x 5/8" One Way Oval Head	9403				9409
8-32 x 3/4" One Way Oval Head	9413				9419
8-32 x 1" One Way Oval Head	9423		9422		9429
8-32 x 1-1/8" One Way Oval Head	9443		9442		9449
8-32 x 1-3/8" One Way Oval Head	9463				9469
8-32 x 1-5/8" One Way Oval Head	9483		9482		9489
10-24 x 3/4" One Way Round Head	9513				
10-32 x 1/2" Slotted Flat Head	93783		, i		
10-32 x 3/4" One Way Round Head	9543				
1/4-20 x 3/4" One Way Round Head		9571			
1/4-20 x 3" Phillips Pan Head	94823				
1/4-20 x 4" Phillips Flat Head				94884	

# One Way Round Tapping Screws

SIZE	CHROME PLATED STEEL	BRASS PLATED	STAINLESS STEEL
6 x 3/4"	9073		
8 x 3/8"	9103		
8 x 1/2"	9113	, i	
10 x 3/8"	9163		
10 x 1/2"			9159
10 x 5/8"	9173	9172	9179
10 x 3/4"	9193		
10 x 1"	9203		
12 x 5/8"	9213		
12 x 1-1/2"	9233		
14 x 1/2"	9253	-	
14 x 5/8"	9263		
14 x 1"	9283		
14 x 1-3/4"	9343	,	
14 x 2"	9313		
14 x 2-1/2"	9323		
14 x 3"	9333		

# 8915 8925 8935 8965 96513

# 96053



# **PHILLIPS TAPPING**

SCREWS SIZE/HEAD TYPE	CHROME PLATED STEEL	BRASS PLATED STAINLESS	STAINLESS STEEL
10 x 1/2" Phillips Flat Head	90864		
10 x 5/8" Phillips Flat Head	90884		
10 x 3/4" Phillips Pan Head	90933		
10 x 1" Phillips Flat Head	91013		
10 x 1-3/4" Phillips Flat Head			91109
12 x 5/8" Phillips Pan Head	91353		
12 x 1-1/2" Phillips Pan Head	91553		
12 x 2" Phillips Pan Head	91783		
14 x 1/2" (AB) Phillips Pan Head	92003		
14 x 5/8"(A) Phillips Pan Head	92063	92072	92079
14 x 5/8"(AB) Phillips Pan Head	92093		
14 x 1" Phillips Pan Head	92153		
14 x 1-1/2" Phillips Flat Head			92309
14 x 1-3/4" Phillips Pan Head	92353	92362	92369
14 x 2" Phillips Pan Head	92403		92419
14 x 2-1/2" Phillips Pan Head	92503		92519
14 x 3" Phillips Pan Head	92603		
12 x 1-1/2" Square Recess Pan Head	91543		

## 10-24 SHOULDER SCREWS

10-24 OHOOLDER COREWO				
SIZE/HEAD TYPE	CHROME PLATED STEEL	CHROME PLATED BRASS	BRASS PLATED	STAINLESS STEEL
3/8" One Way Round Head	9883	9881		9889
1/2" One Way Round Head	9773	9771	9772	9779
3/4" One Way Round Head	9783	9781	9782	9789
15/16" One Way Round Head	9793	9791	9792	9799
1-1/16" One Way Round Head	9803	9801	9802	9809
1-3/16" One Way Round Head	9813	9811	9812	9819
1-5/16" One Way Round Head	9823	9821	9822	9829
1-5/16" Phillips Round Head		9861		
1-1/2" One Way Round Head	9873			

# **CHROME PLATED STEEL DRIVERS**

8905	3 Pack One Way Screw Removers
8915	One Way Screw Remover (Sizes 6-8)
	One Way Screw Remover (Sizes 8-10)
8935	One Way Screw Remover (Sizes 12-14)
8965	Use with all Hex Bits (Magnetic End)

# HARDENED STEEL BITS

96513	Six Lobe Hex Bit (T-20)
96503	Six Lobe Hex Bit (T-27)
96523	Six Lobe Hex Bit (T-30)
96533	Six Lobe Hex Bit Combo (T-20 & T-27

# **BARREL NUTS**

SIZE/HEAD TYPE	CHROME PLATED STEEL	CHROME PLATED BRASS	BRASS PLATED	STAINLESS STEEL
8-32 x 1/2" Unslotted Head	9763		9762	9769
10-24 x 1/2" Phillips Round Head	9723	9721		
10-24 x 1/2" One Way Round Head	9703	9701	9702	9709
10-24 x 5/8" One Way Round Head	9713	9711	9712	9719

# SIX LOBE FASTENERS —— (T-27 HEADS)——

10-24

# **BARREL NUTS**

LENGTH	CHROME PLATED STEEL	STAINLESS STEEL
1/2"	88203	88209
5/8"	88213	88219

# 10-24 **SHOULDER SCREWS**

	LENGTH	CHROME PLATED STEEL	STAINLESS STEEL	
#	3/8"	88223	88229	
	1/2"	88233	88239	
	3/4"	88243	88249	
	15/16"	88253	88259	
	1-1/16"	88263	88269	
	1-3/16"	88273	88279	
	1-5/16"	88283	88289	
	1-3/8"	88293		
	# 3/8" has full threads (no shoulder)			

# PAN HEAD TAPPING SCREWS 8-32 OVAL HEAD Without Center Pin

SIZE	CHROME Plated Steel
12 x 1-1/2"	91613
14 x 1-3/4"	92373

# 10-24 **SHOULDER SCREWS** Without Center Pin

CHROME PLATED STEEL
88133
88143
88153
88163
88173
88183

# (T-20)

LENGTH	CHROME PLATED STEEL	STAINLESS STEEL
5/8"	88313	88319
3/4"	88323	88329
I"	88333	88339
1-1/8"	88343	88349
1-3/8"	88353	88359
1-5/8"	88363	88369

All Barrel Nut & Shoulder Screws Have a 1/4" Outer Diameter

## **TAPPING SCREWS**

	SIZE/HEAD TYPE	CHROME PLATED STEEL	STAINLESS STEEL	
	10 x 5/8" Pan Head	90963	90969	
	10 x 3/4" Pan Head	90943	90949	
	10 x 1" Flat Head (T-20)	91053	91059	
В	12 x 7/16" Pan Head		91429	
	12 x 1-1/2" Truss Head	91813	91819	
	12 x 2" Truss Head	91913	91919	
	12 x 2-1/2" Truss Head	91903	91909	
*	14 x 1/2" Pan Head	92083	92089	
*	14 x 5/8" Pan Head	92193	92199	
	14 x 5/8" Truss Head	92213	92219	
	14 x 3/4" Pan Head		90929	
	14 x 1" Truss Head	92183	92189	
	14 x 1-1/2" Pan Head		92319	
	14 x 1-3/4" Pan Head	92423	92429	
	14 x 2" Pan Head	92383	92389	
	14 x 2-1/4" Pan Head		92449	
	14 x 2-1/2" Pan Head	92393		
1	B - "Blunt" Tip (Type MS)			

\* - Type #410 Stainless Steel

J9-36 Toll Free: 800-678-1919 Fax: 888-250-3960 e-mail: blainehdw@aol.com 17319 Blaine Drive, Hagerstown, Md 21740-2394 web address: www.blainewindow.com







Toll Free: 800-678-1919 Fax: 888-250-3960 e-mail: blainehdw@aol.com <sup>J9-37</sup> 17319 Blaine Drive, Hagerstown, Md 21740-2394 web address: www.blainewindow.com







J9-38 Toll Free: 800-678-1919 Fax: 888-250-3960 e-mail: blainehdw@aol.com 17319 Blaine Drive, Hagerstown, Md 21740-2394 web address: www.blainewindow.com







Toll Free: 800-678-1919 Fax: 888-250-3960 e-mail: blainehdw@aol.com J9-39 17319 Blaine Drive, Hagerstown, Md 21740-2394 web address: www.blainewindow.com







J9-40 Toll Free: 800-678-1919 Fax: 888-250-3960 e-mail: blainehdw@aol.com 17319 Blaine Drive, Hagerstown, Md 21740-2394 web address: www.blainewindow.com



J9-41





Toll Free: 800-678-1919 Fax: 888-250-3960 e-mail: blainehdw@aol.com 17319 Blaine Drive, Hagerstown, Md 21740-2394 web address: www.blainewindow.com



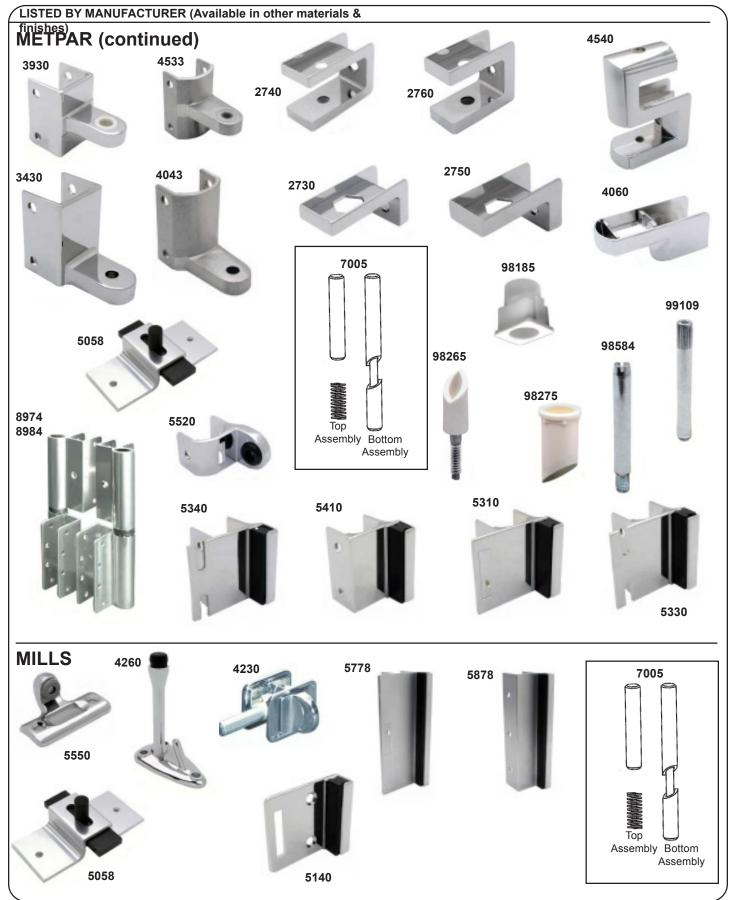




J9-42 Toll Free: 800-678-1919 Fax: 888-250-3960 e-mail: blainehdw@aol.com 17319 Blaine Drive, Hagerstown, Md 21740-2394 web address: www.blainewindow.com



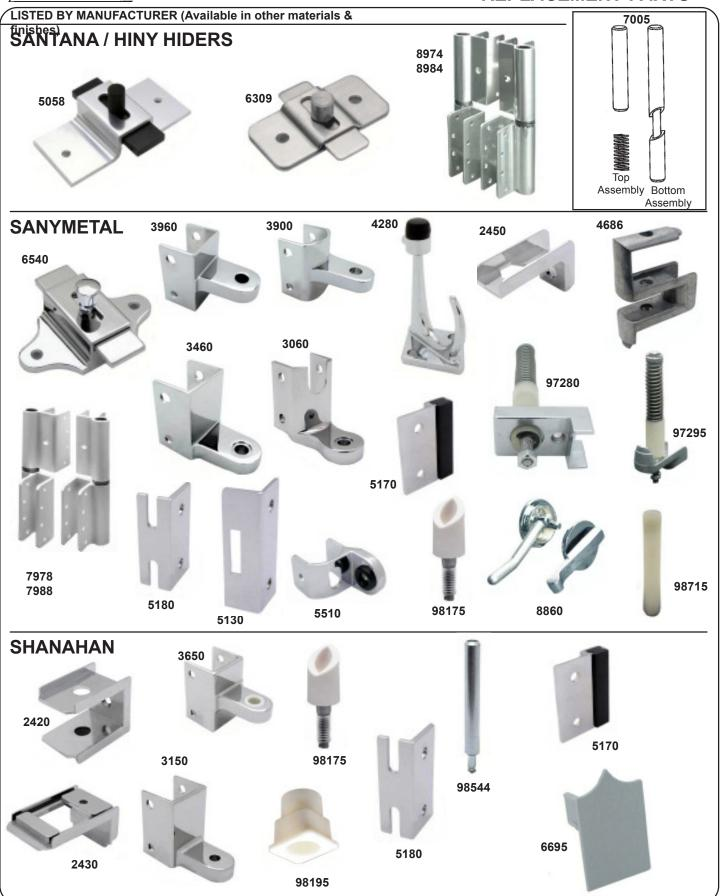




Toll Free: 800-678-1919 Fax: 888-250-3960 e-mail: blainehdw@aol.com <sup>J9-43</sup> 17319 Blaine Drive, Hagerstown, Md 21740-2394 web address: www.blainewindow.com

J9-44

# REPLACEMENT PARTS

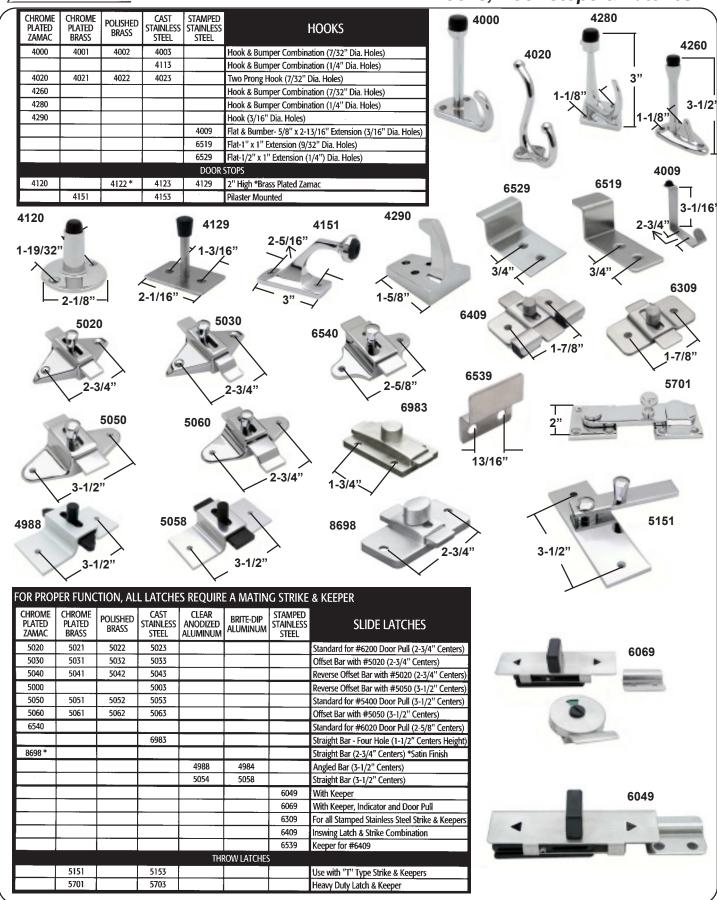


Toll Free: 800-678-1919 Fax: 888-250-3960 e-mail: blainehdw@aol.com 17319 Blaine Drive, Hagerstown, Md 21740-2394 web address: www.blainewindow.com



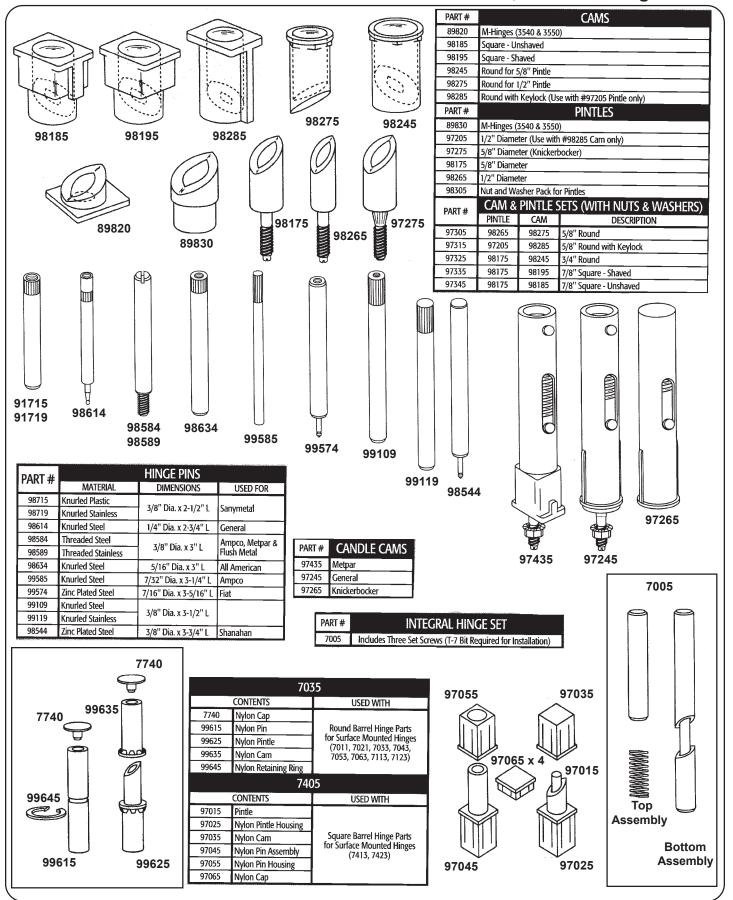
# Hooks, Door Stops & Latches

J9-45



Toll Free: 800-678-1919 Fax: 888-250-3960 e-mail: blainehdw@aol.com 17319 Blaine Drive, Hagerstown, Md 21740-2394 web address: www.blainewindow.com


# Cams, Pintles & Hinge Pins



J9-46 Toll Free: 800-678-1919 Fax: 888-250-3960 e-mail: blainehdw@aol.com 17319 Blaine Drive, Hagerstown, Md 21740-2394 web address: www.blainewindow.com



# **New Products**



SLIDE LATCH
Satin Finish Cast Zamac Design
2-3/4" center-to-center holes



Heavy Duty Cast Stainless Steel Design



HINGED BRACKET
Can be rotated for any angle application

111359 1" Hinged Wall Bracket 111359 1-1/4" Hinged Wall Bracket

# **SPRING LOADED SURFACE HINGE**

Heavy duty stainless steel tension adjustable

8643 4" high - polished

8649 4" high - satin

8653 5" high - polished

8659 5" high - satin

Toll Free: 800-678-1919 Fax: 888-250-3960 e-mail: blainehdw@aol.com 17319 Blaine Drive, Hagerstown, Md 21740-2394 web address: www.blainewindow.com